

2018 ROCKLIN CITY COUNCIL





(L – R)
Joe Patterson
Mayor

Greg Janda
Vice-Mayor







(L – R)
Ken Broadway
Councilmember

Jill Gayaldo
Councilmember

Bill Halldin
Councilmember



Rocklin Police Department MESSAGE FROM THE CHIEF



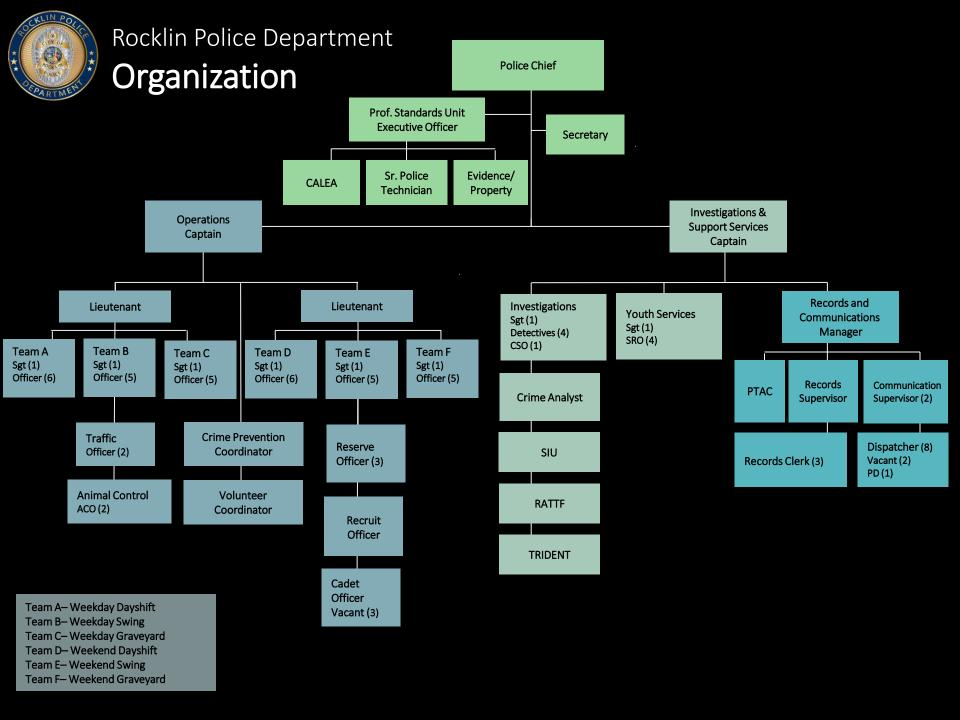
CHAD BUTLER | CHIEF OF POLICE chad.butler@rocklin.ca.us

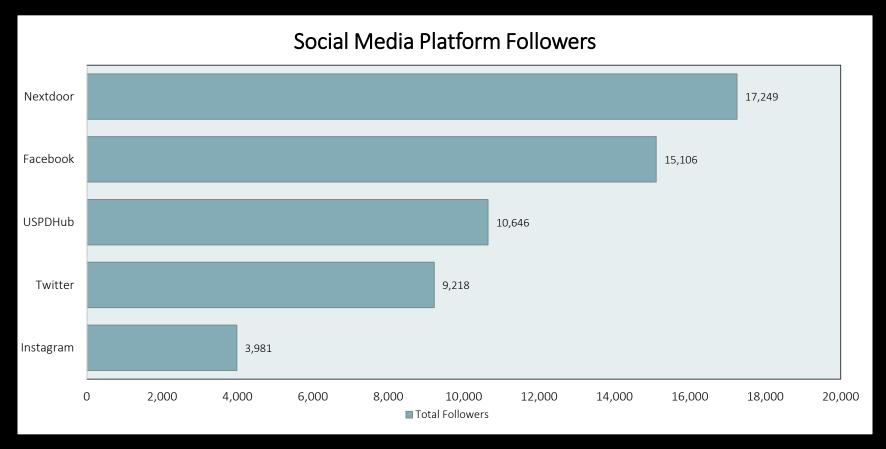
On behalf of all of the men and women of the Rocklin Police Department, I am pleased to present to you our 2018 Annual Report. I am privileged to lead this organization and I look forward to the continued successes of the Rocklin Police Department and our community. I am very proud of our Department's staff and volunteers who support the Department's Mission; to serve, protect and promote a safe community. Our members continue to provide excellent service with skill, compassion and empathy. Residents and visitors to our city deserve to be very proud of this police department and the staff who work with our community to maintain Rocklin as a premiere, safe, destination city.

This year's annual report documents an overall decrease in crime compared with the past several years and only a slight increase over 2012, the lowest crime experienced in Rocklin since at least 2005. Although 2018 represents a reduction in overall reported crime, one area experienced a slight increase; Assault saw a 21% increase over 2017, representing an additional four (4) assaults from the previous year's 19. The largest decreases in crime occurred with Arsons, down 45% (from 11 to 6) and Robbery, down 41% (from 27 to 16) from the previous year. Larceny, defined as the "unlawful taking, carrying, leading, or riding away of property from the possession or constructive possession of another" to include shoplifting and theft from an unlocked vehicle, experienced a 15% decrease from 2017 (from 820 to 699). In addition, theft of motor vehicle decreased by 28% from 112 to 81. The City of Rocklin continues to be one of the safest cities in our region and our state. This distinction is possible because of the hard work of our police personnel, our public safety volunteers, other city departments and the collaborative involvement of our residents and business community, keeping our community safe.

The content of this report is prepared to highlight your police department's statistical data from the previous year. More important than the actual data is recognizing the outstanding relationships we continue to nurture with our community. I want to thank each and every one in our community who assists us in keeping our city safe; we couldn't do it without your support. The support enjoyed by the members of the Rocklin Police Department does not go unnoticed by those who serve.

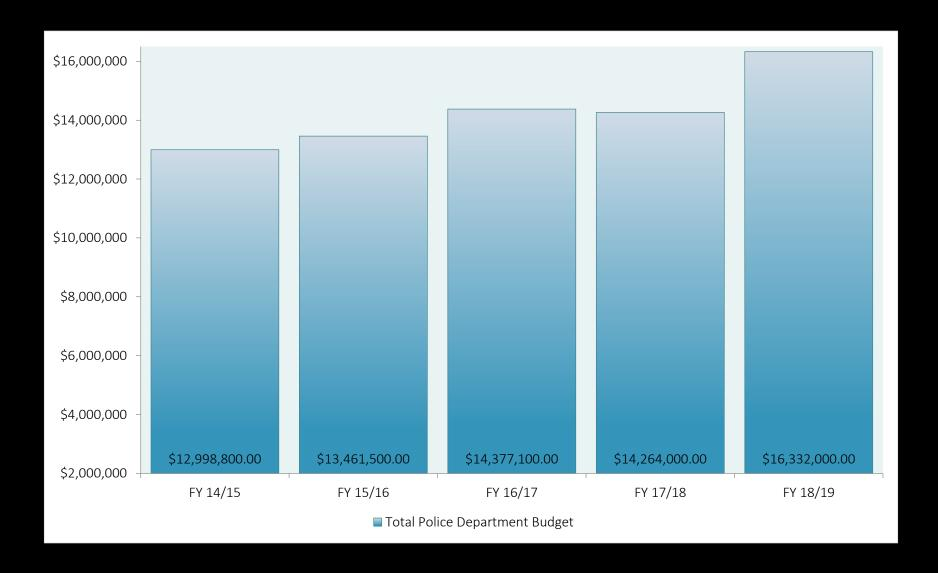
Chad Butler, Chief of Police



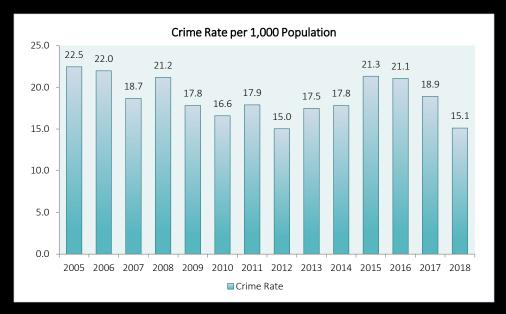


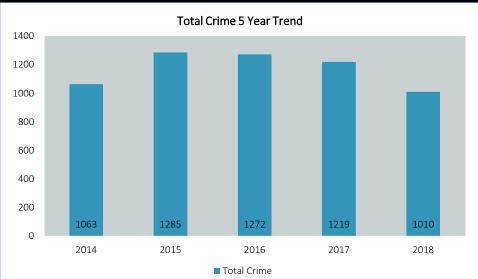
The purpose of Rocklin PD's community outreach through social media is to communicate with our community to prevent and solve crimes, strengthen police-community relationships and to enhance services. We use social media to engage with our community, release important information, and share our every day interactions.

Our current following for all social media platforms is approximately 56,200 followers and growing. Total following increased 20% from 2017, most notably Instagram.



Statistics Part 1 Crime



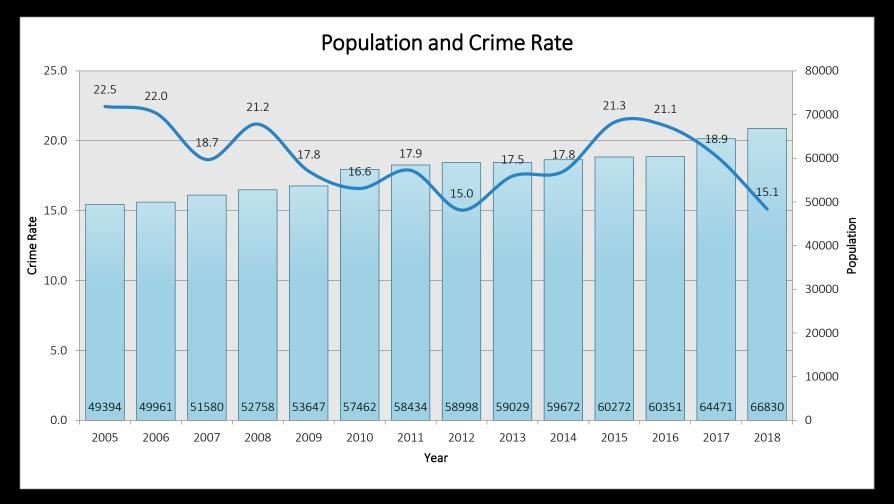


Rocklin's violent crime decreased 17% and property crime decreased 17%.

CRIME	2017	2018	% Change
Homicide	0	0	NC
Rape	17	13	-24%
Robbery	27	16	-41%
Aggravated Assault	19	23	21%
Burglary	213	172	-19%
Larceny	820	699	-15%
Vehicle Theft	112	81	-28%
Arson	11	6	-45%

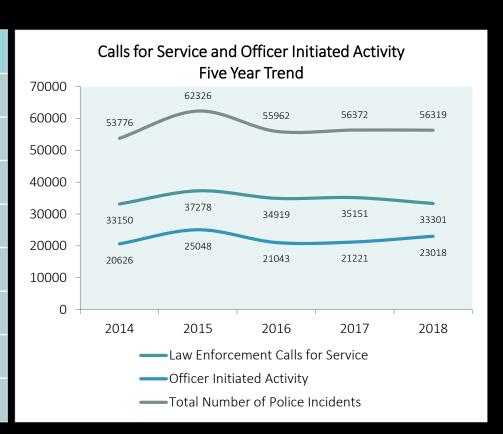
Theft from vehicle (vehicle burglary) accounted for 46% of all larceny for the year. Shoplifting accounted for another 21% of the larceny total.





Since 2005, Rocklin's population has increased 35% (2.4% per year) with an average crime rate of 18.8 Part 1 crimes per 1,000 residents.

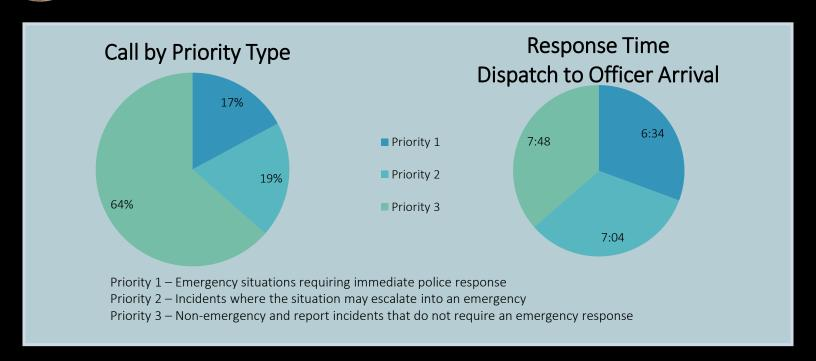
DISPATCH / PATROL ACTIVITY	2017	2018
Business Phone Calls Processed	72,202	69,934
911 Phone Calls Processed	18,638	17,271
Law Enforcement Calls for Service	35,151	33,301
Officer Initiated Activity	21,221	23,018
Total Number of Police Incidents	56,372	56,319
Fire Calls for Service	1,636	1,772
Medical Calls for Service	3,968	3,957
Animal Control Calls for Service	2,743	2,488

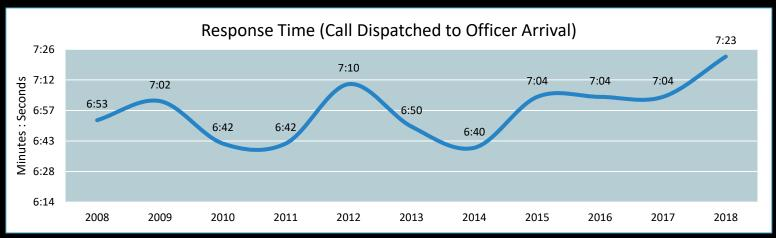


Law enforcement calls for service decreased 5%, officer initiated activity increased 8% and total police incidents decreased < 1% (53 police incidents).

Statistics Comm

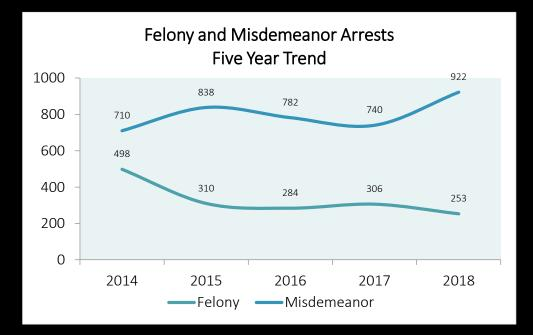
Communication Center Activity









PATROL ACTIVITY	2017	2018
Felony Arrests	306	253
Misdemeanor Arrests	740	922
Citations Written	2,704	3,648
Case Files Initiated	4,447	4,078

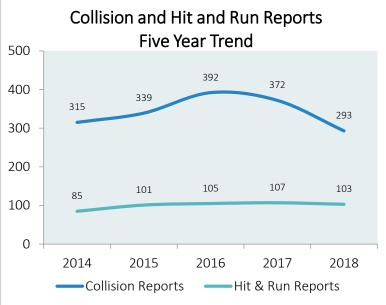




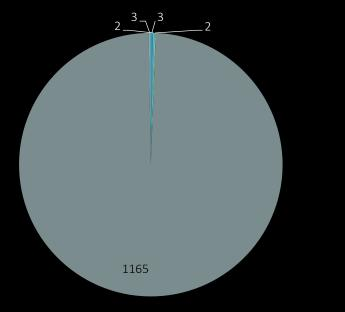


TRAFFIC COLLISIONS	2017	2018
Collision Reports	372	293
Hit & Run Reports	107	103

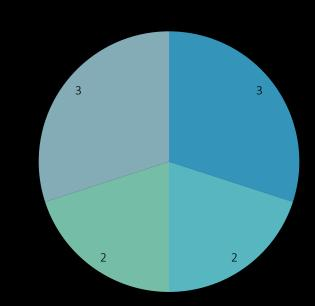
Overall, injury and non-injury collisions decreased by 21%. Hit and run collisions decreased by 4%.



Response to Resistance



Response to Resistance Type



Officers used a Response to Resistance (Use of Force) when making an arrest only 10 times during 2018, which is < 1% of the total 1175 arrests made.

■ Bodily Force

■ Less Lethal■ No force■ Taser

■ K9

Of the times Response to Resistance was used, bodily force was used three times, K9 was used two times, Less Lethal was used two times, and Taser was used three times.



Professional Standards

Complaints and Commendations



PROFESSIONAL STANDARDS

The Professional Standards Unit (PSU) is responsible for protecting the integrity and reputation of the police department. The PSU's duties range from managing the agency's accreditation process, to overseeing the complaint and commendation process of police personnel.

The Rocklin Police Department has been a nationally accredited agency for the past ten years. Accreditation is awarded by the Commission on Accreditation of Law Enforcement Agencies (CALEA). Rocklin PD participates in this voluntary process to pursue excellence, and to ensure the highest law enforcement standards are maintained.

ACTIVITY	2018	DISPOSITION	2018
Internal Commendations	11	Unfounded	1
External commendations	8	Exonerated	0
External Recognition Awards	1	Not Sustained	0
Formal Citizen Complaints	2	Sustained	1
Informal Citizen Complaints	1	Pending*	2
Internal Investigations	2	Policy Inquiries	1

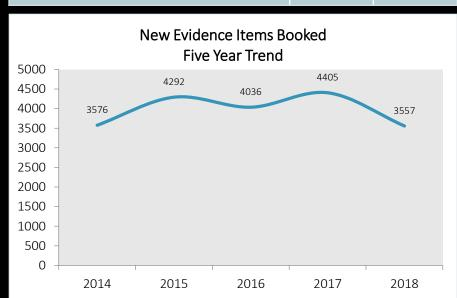
^{*} Investigations that have not reached final disposition

There are 529 local law enforcement agencies in California. Rocklin is one of only 21 accredited agencies in California and among only 5% in the nation.

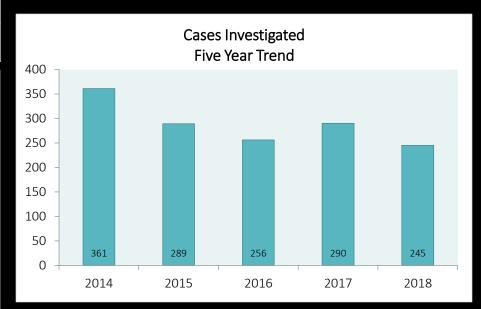
^{**} Dispositions may include pending previous year(s) complaints



CRIME LAB / PROPERTY	2017	2018
Crime Lab Cases Submitted	176	172
Evidence Items Processed by Lab	509	775
Latent Prints Analyzed	57	90
Latent Print Matches in AFIS	21	28
New Evidence Items Booked	4,405	3,557
Evidence Items Disposed	3,670	4,756



INVESTIGATIONS UNIT ACTIVITY	2017	2018
Cases Investigated	290	245
Special Victim (MDIC) Interviews	17	23
Sexual Assault Exams	8	5





2017	2018
373	293
1,171	1,299
112	93
1,656	1,685
2	0
16	11
2	0
678	454
	373 1,171 112 1,656 2 16 2


YOUTH SERVICE PROGRAMS	2017	2018
Police Service Aids	12	4
Student Volunteers	2	0

Officer initiated activity off campus encompasses the area immediately surrounding the college campus and is generally campus or student related.



ROCKLIN UNIFIED SCHOOL DISTRICT	2017	2018
Calls for Service	837	952
Officer Initiated Activity	1,262	1,739
Total Police Activity	2,099	2,691
Moving Citations	28	15
Arrests	24	9
Parking Citations	71	129
Truancy Citations	9	0

52% of officer initiated activity at RUSD school sites is generated by school and security checks, performed by officers and volunteers, before, during, and after school hours.





RECORDS UNIT ACTIVITY	2017	2018
Case Files / Supplements / Citations Processed	9,475	9,838
Public Records Act Requests	782	696
Documents Released	4,627	4,638
Subpoenas Processed	887	939
Registrants	140	126

On average, the Records unit processes 41 documents and releases 18 documents a day.

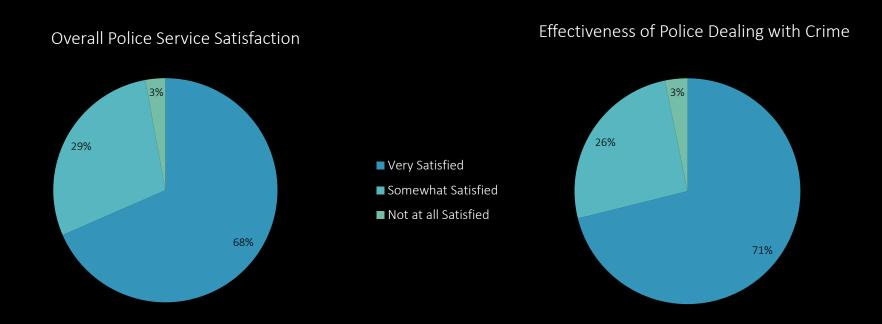
VOLUNTEER ACTIVITY	2017	2018
Volunteer Personnel	95	85
Volunteer Service Hours	9,290	8,866
Value of Service Hours	\$264,393	\$257,912
Vacation Checks Performed	876	675
School Checks Performed	321	231

^{*} According to Independent Sector, which valued volunteer labor at \$29.09 per hour in California (2017).

CRIME PREVENTION / COMMUNITY PROGRAMS	2017	2018
Buckle-Up Baby Installations	85	101
Child Safety Presentations	25	6
Children Fingerprinted by Child ID	272	402
Drug Take Back	1,625 lbs	1,590 lbs
Home Security Inspections	29	2
Neighborhood Watch Groups	261	275
Senior Services Presentations	2	2



The Police Department surveys residents every three years to gain opinions on the quality of police services, neighborhood concerns, and how the police can best serve community needs. The link to the 2018 survey was distributed to Rocklin Residents via the social media networking platform NextDoor. The Police Department received 1,010 completed surveys and 1,123 total responses and overall, citizens reported feeling Rocklin is a safe place to live and it also revealed that citizens were happy with the quality of Rocklin Police services.



Citizens reported speeding in their neighborhoods, traffic violations and vehicle break-ins as their largest concerns. Homes being broken into, and drug use (both in and not in school) were also important issues to Rocklin residents.



Rocklin Police Department

4080 Rocklin Road Rocklin, CA 95677

Public Hours: Monday – Friday, 8 a.m. to 5 p.m.

Rocklin Police Department: www.rocklinpd.com

City of Rocklin: www.rocklin.ca.us

Follow us on:

Facebook: @rocklinpolice Twitter: @rocklinpolice Instagram: @rocklinpolice

Email: police@rocklin.ca.us (Non-emergencies only)

Phone Numbers

Emergency: 911

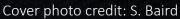
Non-Emergency Dispatch: (916) 625-5400











Report Prepared by: S. Baird, Crime Analyst

