ANNUAL REPORT ROCKLIN POLICE DEPARTMENT

ROCKLIN POLICE

ROCKLIN

POLICE

2016 Rocklin City Council

(L – R) Ken Broadway, Joe Patterson, Scott Yuill, Jill Gayaldo, Greg Janda





Rocklin Police Department Chief Chad Butler

- 1992 San Francisco Bay Area Academy
- 1992-1994: Albany Police Department
- 1994-2003: San Francisco Police Department
- 2003-Present: Rocklin Police Department
 - (Chief since October 31, 2016)
- Bachelors in Criminal Justice Management
- Working on a Masters Degree (anticipated graduation in 2017).
- FBI National Academy graduate
- Graduate of Sherman Block Leadership
 Institute





Rocklin Police Department Message from the Chief



Chad Butler | Chief of Police chad.butler@rocklin.ca.us

On behalf of the men and women of the Rocklin Police Department, I am pleased to present to you this 2016 Annual Report. I am honored to have been chosen to lead your police department and look forward to continuing the successes and build upon what has already been established within the Rocklin Police Department and our community. The staff of our organization is here to fulfill the Department's mission; to serve, protect and promote a safe community. Our members continue to provide excellent service with skill, compassion and empathy. The residents of our City and those that visit should be very proud of this City. Our police department and City staff work together, as Team Rocklin, with our community to maintain Rocklin as a premiere safe destination city.

Overall there was a slight decrease in crime over 2015. Although 2016 represents a reduction in violent crimes, there was still a slight increase in burglaries. This increase is likely attributed to local community growth as well as outside factors that potentially affect crime in Rocklin. Despite the continued challenges affecting crime in our City and our State, the City of Rocklin continues to be one of the safest cities in our region. This distinction is possible because of the hard work of our City personnel, our police personnel, our public safety volunteers and the involvement of our residents and business community who collaboratively work with us to keep our community safe.

This report is prepared to highlight statistical data from the previous year about your police department. More important than the actual data is recognizing the outstanding relationships we have developed with our community. I would like to take this time to thank each and every one in our community who has assisted us in keeping your City safe. The Community support enjoyed by the Rocklin Police Department does not go unnoticed by those of us who serve you.

Chad Butler, Chief of Police



Rocklin Police Department Community Outreach

This is what our community had to say about us on social media

"I love our police department! I was so happy to see just a few minutes ago, our awesome PD pull up with lights next to a group of kids of in our neighborhood and take selfies and pass out goodies!!! What an awesome reminder why we live in Rocklin!" ~ Colleen Myrick

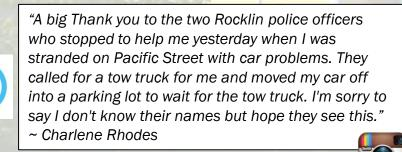
"We have the coolest police department! Raising funds for child life at UC Davis." ~ Taylor Lee's Butterflies



Thank you for all you do!!! ~ Kristin Kish

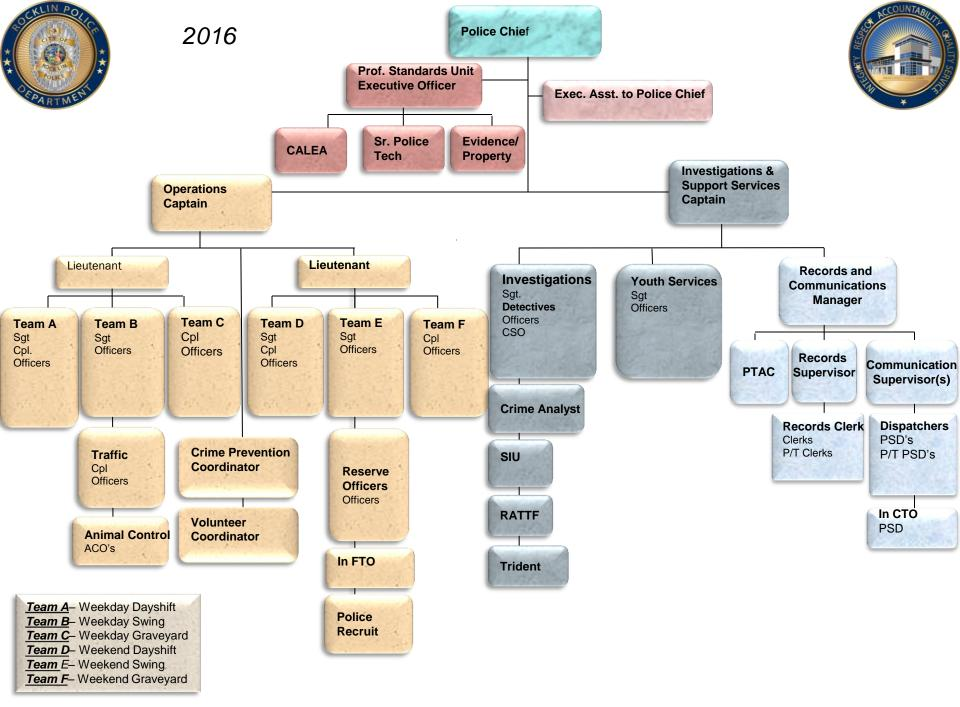


"Thank you all for your service and sacrifice. Please be safe out here." ~ Steve Stone

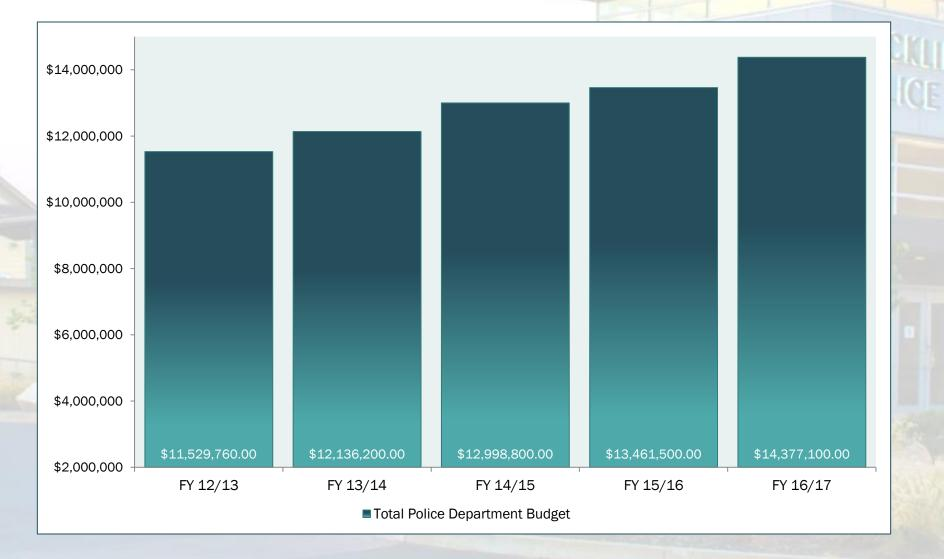


"Shout out to all Rocklin police.... THANK YOU FOR YOUR SERVICE! Your work is highly admired!!!" ~ CindynDave Stovall Watson

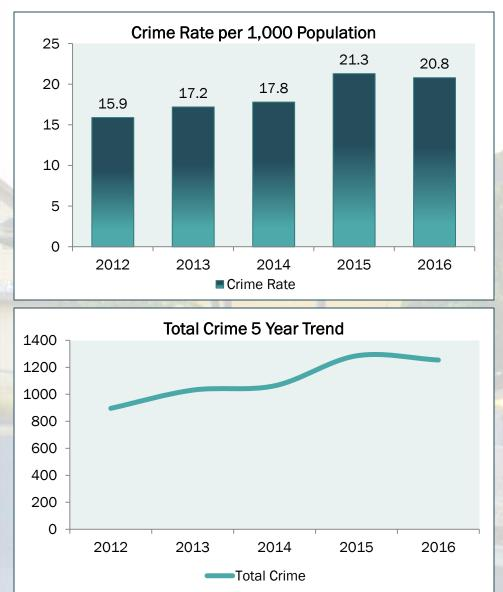
"Our hearts are heavy with the attacks on police officers. We want you to know how much we appreciate all you do to make Rocklin the wonderful city it is by keeping us safe. Our love, thoughts and prayers are with you all." ~ Debi Leonard











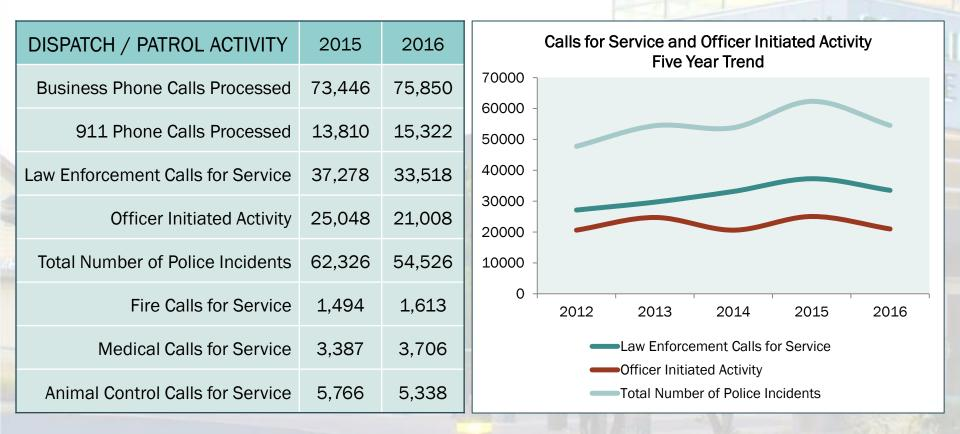
Rocklin's violent crime decreased 19% and property crime decreased 1%.

	DOM		EDIEN
CRIME	2015	2016	% Change
Homicide	0	1	NC
Rape	26	19	-27%
Robbery	20	14	-30%
Aggravated Assault	26	24	-8%
Burglary	166	204	23%
Larceny	938	892	-5%
Vehicle Theft	100	96	-4%
Arson	9	5	-44%

Theft from vehicle (vehicle burglary) accounted for 54% of all larceny for the year. Shoplifting accounted for another 25% of the larceny total.



Statistics **Police Activity**



Law enforcement calls for service decreased 11%, officer initiated activity decreased 19% and total police incidents decreased 14%.



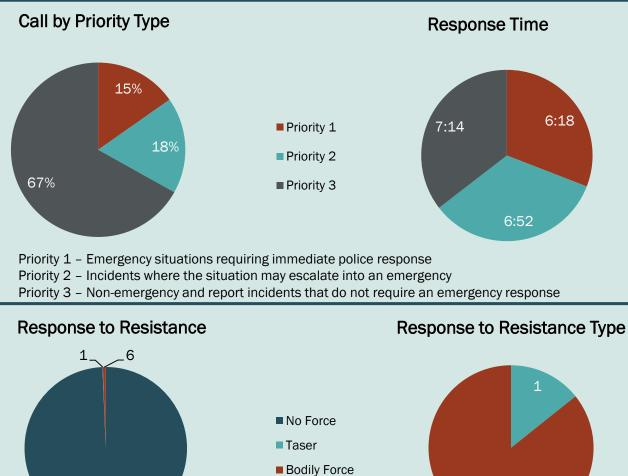
Statistics **Police Activity**

PATROL ACTIVITY	2015	2016	TRAFFIC COLLISIONS 2015 2016
Felony Arre	ests 310	291	Collision Reports 339 392
Misdemeanor Arre	ests 838	782	Hit & Run Reports 101 105
Citations Writ	ten 3,607	3,317	Overall, injury and non-injury collisions
Case Files Initia	ited 4,652	4,730	increased by 16%. Hit and run collisions increased by 4%.
900 Five `	sdemeanor Arrests Year Trend		Collision and Hit and Run Reports Five Year Trend
800 - 700 - 600 - 500 - 400 - 300 - 200 - 100 - 0			400 - 350 - 300 - 250 - 200 - 150 - 100 - 50 -
2012 2013	2014 2015 Misdemeanor	2016	0 2012 2013 2014 2015 2016 Collision Reports Hit & Run Reports



Statistics **Police Activity**

1066



Officers used a Response to Resistance when making an arrest only 7 times during 2016, which is less than .65% of the total 1073 arrests made. Of the times Response to Resistance was used, a Taser was used .09%, bodily force .56%, K9 0%, pepper spray 0%, baton 0%, and deadly force/firearm 0%.

6



Professional Standards Complaints and Commendations

PROFESSIONAL STANDARDS

The Professional Standards Unit (PSU) is responsible for protecting the integrity and reputation of the police department. The PSU's duties range from managing the agency's accreditation process, to overseeing the complaint and commendation process of police personnel.

The Rocklin Police Department has been a nationally accredited agency for the past seven years. Accreditation is awarded by the Commission on Accreditation of Law Enforcement Agencies (CALEA). Rocklin PD participates in this voluntary process to pursue excellence, and to ensure the highest law enforcement standards are maintained.

2016	DISPOSITION	2016
7	Unfounded	1
14	Exonerated	0
1	Not Sustained	0
2	Sustained	4
2	Pending*	0
3	Policy Inquiries	0
	7 14 1 2 2	7Unfounded14Exonerated1Not Sustained2Sustained2Pending*

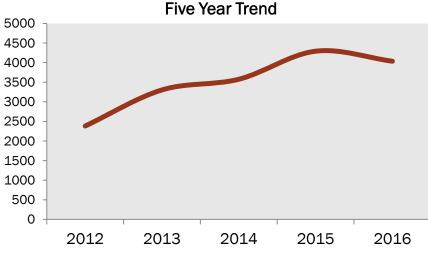
* Investigations that have not reached final disposition

There are 509 local law enforcement agencies in California. Rocklin is one of only 17 accredited agencies in California and among only 5% in the nation.



Statistics Investigations

CRIME LAB / PROPERTY	2015	2016	
Crime Lab Cases Submitted	175	186	
Evidence Items Processed by Lab	797	722	
Latent Prints Analyzed	75	89	
Latent Print Matches in AFIS	29	37	
New Evidence Items Booked	4,292	4,036	
Evidence Items Disposed	4,188	4,696	
New Evidence Items Booked Five Year Trend			







Statistics Youth Services Unit

SIERRA COLLEGE	2015	2016	ROCKLIN UNIFI
Calls for Service	325	612	
Officer Initiated Activity on Campus	912	1,081	O [.]
Officer Initiated Activity off Campus	90	108	
Total Police Activity	1,327	1,801	
Arrests	7	3	
Traffic Collisions	30	18	
Moving Citations	12	4	
Parking Citations	1,270	976	
			an ordered
YOUTH SERVICE PROGRAMS	2015	2016	JUVENIL
Police Service Aids	6	9	Div
Student Volunteers	0	3	S

OCKLIN UNIFIED SCHOOL DISTRICT	2015	2016
Calls for Service	869	968
Officer Initiated Activity	1,418	1,118
Total Police Activity	2,287	2,086
Moving Citations	1*	5
Arrests	36*	20
Parking Citations	86	75
Truancy Incidents	59	38
Truancy Citations	8	1
	1977 - US	
JUVENILE DIVERSION	2015	2016
Diversion Cases Opened	12	7
Successful Completion	9	7

Officer initiated activity off campus encompasses the area immediately surrounding the college campus and is generally campus or student related.

80% of officer initiated activity at RUSD school sites is generated by school and security checks, performed by officers and volunteers, before, during, and after school hours.



	ROC	KEEN ROC	CIKI
RECORDS UNIT ACTIVITY	2015	2016	C
Case Files / Supplements / Citations Processed	10,919	10,207	
Livescan / Fingerprint Applications Processed	459	431	
Public Records Act Requests	1,900	2,410	
Subpoenas Processed	2,550	1,009	•
Registrants	176	169	

On average, Records processes 39 reports, supplements and citations a day.



Statistics Volunteer Activity

		100	VILIN ROU
	VOLUNTEER ACTIVITY	2015	2016
	Volunteer Personnel	98	100
	Volunteer Service Hours	12,075	10,566
	Value of Service Hours	\$333,149	\$291,516*
	Vacation Checks Performed	1,307	1,136
	School Checks Performed	670	353
	* According to Independent Sector, which valued volur	nteer labor at \$27.59 per ho	our in California for 2015.
_	CRIME PREVENTION / COMMUNITY PROGRAMS	2015	2016
-	Child Safety Presentations	76	62
1	Children Fingerprinted by Child ID	652	238
L	Neighborhood Watch Groups	251	261
K	Drug Take Back	850 lbs	1,283 lbs
	Buckle-Up Baby Installations	37	76

The Child ID program has helped fingerprint more than 10,300 children.



Rocklin Police Department Contact Information

Rocklin Police Department 4080 Rocklin Road Rocklin, CA 95677

Public Hours: Monday – Friday, 8 am to 5 pm

Rocklin Police Department: ww.rocklinpd.com City of Rocklin: www.rocklin.ca.us

Follow us on: Facebook: @rocklinpolice Twitter: @rocklinpolice Instagram: @rocklinpolice

Email: police@rocklin.ca.us (Non-emergencies only)

Important Phone Numbers Emergency: Non-Emergency Dispatch:

911 (916) 625-5400

Front cover photo credit: Ryan Scotten Prepared by S. Baird, Crime Analyst