

New Project Information

The City of Rocklin has begun processing the below referenced application for project approval. The request is now being reviewed for compliance with the requirements and regulations of relevant City, State, and Federal agencies, and Utility providers. Once any issues have been resolved notice will be provided to alert neighbors and interested parties of the availability of project information, the opportunity to comment on a project, and of any pending review or action.

Application Received: March 30, 2023

Project Name and Requested Approvals:

ESTIA AT ROCKLIN MODIFICATION

DESIGN REVIEW, DR2021-0012 (MODIFICATION TO AN APPROVED PROJECT)

Staff Description of Project:

This application is a request for approval of a Modification to a previously approved Design Review to allow the addition of nineteen apartment units, the architecture of five additional buildings, and associated revisions to the site layout, parking, and landscaping.

Location:

The subject site is located on the northerly 20-acre portion of a 30-acre site at the northwest corner of University Avenue and Sunset Boulevard 017-276-007.

Existing Land Use Designations:

The property is zoned Planned Development 10 units per acre (PD-10). The General Plan designation is Medium High Density Residential (MHDR).

This project _____ does / _XX_ does not require modification or change of the land use designations and regulations currently applicable to the project site.

Compliance with the California Environmental Quality Act:

A Mitigated Negative Declaration of Environmental Impacts was previously approved by the Rocklin City Council through Resolution No. 2022-192. The requested design review modification does not result in any environmental impacts beyond those that were previously identified and therefore, the design review can rely on the approved Mitigated Negative Declaration, pursuant to Section 15162 of the CEQA Guidelines.

Applicant & Property Owner:

The applicant is Jeff Pemstein with Towne Development of Sacramento, Inc. The property owner is Joseph Mohamed, Trustee of the Joseph Mohamed, Sr. & Shirley M. Mohamed Charitable Remainder Unitrust II.

Attached Information:

For additional detail please see the attached information from the project application form and the submitted application exhibits.



City of Rocklin

Planning Division 3970 Rocklin Road Rocklin, California 95677 Phone (916) 625-5160 FAX (916) 625-5195 UNIVERSAL APPLICATION FORM

Name Of Project:Estia at Roc	din Modification	
LOCATION:NWC of Sunset Blvd	and University Avenue	
Assessor's Parcel Numbers:	17-276-007-000	
DATE OF APPLICATION (STAFF):	3/35/23 RECEIVED	By (Staff Initials):
FILE NUMBERS (STAFF):	7021-0012	FEES: \$ 7,051.00
RECEIPT No.: 009981	2	
Pre-Application Meeting Rec	quirements:	
entitlements and permits. T staff to work with the applic that the applicant understan these and other planning pro Generally, two sets of prelin applicant to the pre-applica	he purpose of the pre-application meetant to assure that the officially submitted to describe the city of Rocklin's goals, policies, visions is available at the applicant's reminary plans and a written description ation meeting. To schedule this meet partment by calling (916) 625-5160.	nner prior to submitting most applications for planning eting is to expedite application processing by enabling ted application materials are in the proper format and and ordinances that may affect the project. A copy of equest. of the proposed project should be brought with the eting, please contact a Staff Planner at the Rocklin
THIS APPLICATION IS FOR THE FO	LOWING ENTITLEMENTS: (CHECK APPROPRIAT	E SQUARES)
General Plan Amendment (GPA) Fee: BARRO Zone Application (BZ) Fee: Rezone (Reclassification) (Z) Fee:	Tentative Subdivision Map (SD) Fee: Tentative Parcel Map (DL) Fee:	Use Permit (U) Minor (PC Approval – New Bldg) Fee: Minor (PC Approval – Existing Bldg) Fee: Major (CC Approval) Fee: Variance (V) Fee:
General Development Plan (PDG) Fee:	Design Review (DR) Commercial Fee: Residential Fee: Signs Fee:	Oak Tree Preservation Plan Permit Planning Commission Fee: City Council Fee:
Concurrent Application (2 or more Fee:	entitlements)	Modification to Approved Projects Fee: \$6,038.00 File Number: GPA2021-0001, Z2021-0002, PDG2021-0002
Environmental Requirements: (STAFF)	☐ Exempt - ☐ Negative Declaration —	Mitigated Negative Declaration – EIR – See Fee Schedule
(LEQA-Delerinmation	- \$1013

UNIVERSAL APPLICATION FORM (CONT.)

GENERAL PLAN	PROPERTY DATA	٨:	UTIL	ITIES:
DESIGNATION:			EXISTING	PROPOSED
Existing: BP	Acres:	30		V
Proposed: PD	Square Feet:	1,306,800	Pub. Sewer Septic Sewer	Pub. Sewer X Septic Sewer
ZONING:	Dimensions:	irregular	Pub. Water	X Pub. Water
Existing: PD-C	No. of Units:	200	Well Water	Well Water
Proposed: PD	Building Size:	n/a	Electricity Gas	Electricity Gas
	Proposed Parking:	404	Cable	X Cable
	Required Parking: Access:	404 Yes		

PROJECT REQUEST:

We are requesting a proposed modification to the approved map that would add 19 units, for a total of 200 units. Along with the additional units, the modification includes additional parking.

(Example: Request for approval of design review to construct a 10,000 square foot office building on 1.5 acres)

NOTE: Annexations, Lot Line Adjustments, and Rocklin Ranch Industrial Park Specific Plan Use Permits require special application forms and additional submittal information available from the Planning Division.

UNIVERSAL APPLICATION FORM (CONT.)

PLEASE PRINT OR TYPE:		
NAME OF PROPERTY OWNER: Shire Exp	M HOLAMES	1 CRUTTE Trustes
ADDRESS: 4405 Pollege	JAK DR	Sq.
city: SAC	STATE: CA	ZIP: 45841
PHONE NUMBER: 916-600 -	6826	
EMAIL ADDRESS: JMENTER P.	RISESORE	AGANICOM
FAX NUMBER:		
P	more.	
SIGNATURE OF OWNER (Signature Authorizing Application; provide owner's s	signature letter if signature	is other than property owner.)
NAME OF APPLICANT (If different than owner):	oment of Sacran	nento
CONTACT: Jeff Pemstein		W211481
11060 White Rock Rd.		pappy and discount
	STATE: CA	z _{IP:} 95670
PHONE NUMBER: 916-782-2424		
EMAIL ADDRESS:		
FAX NUMBER: 916-782-2666		
SIGNATURE OF APPLICANT	Milliamod	CKITTE purte

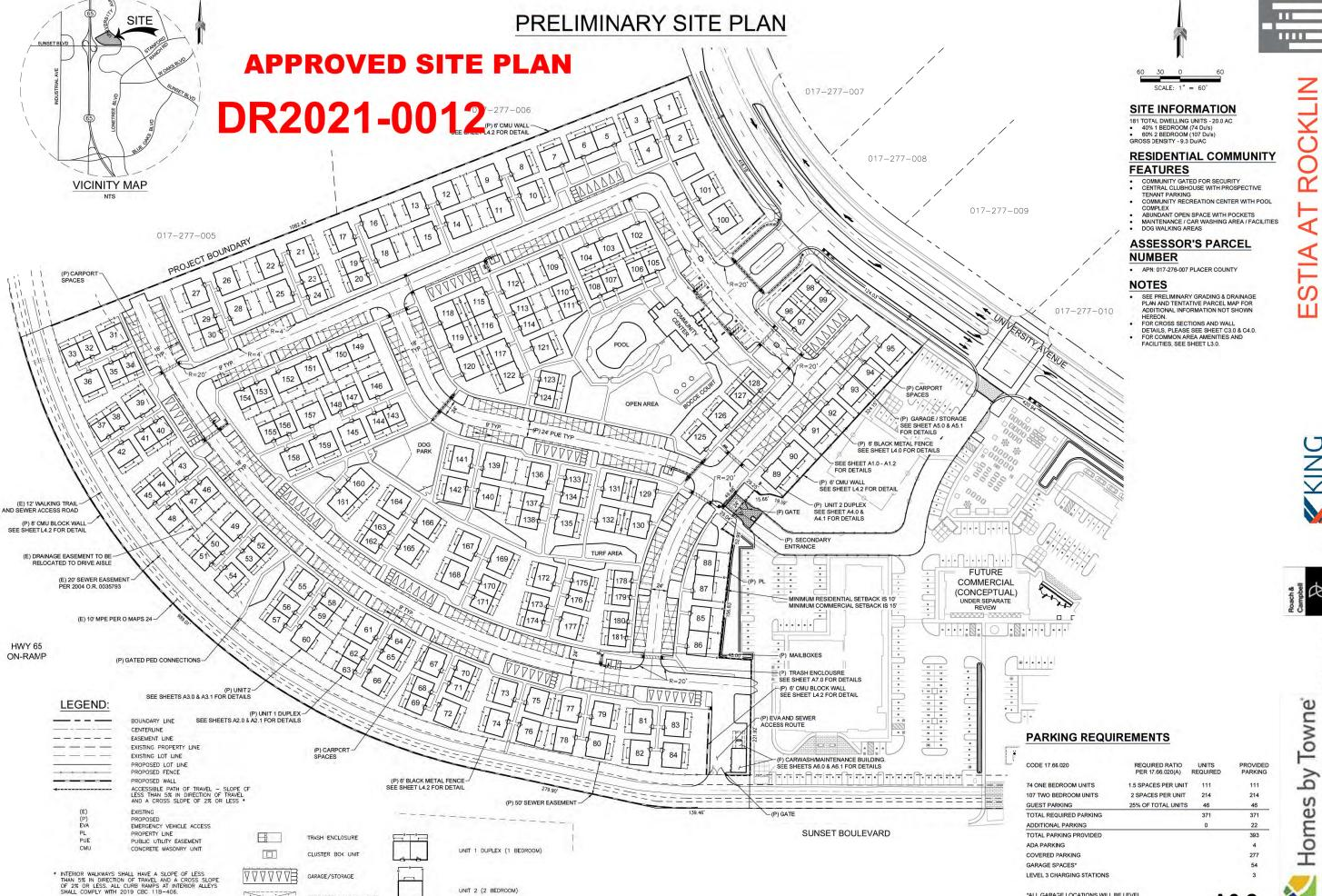
Universal Application Page 5 rev. 01/2020

AGENT AUTHORIZATION FORM

Property owners desiring to authorize individuals to represent them in conjunction with any application or matter before the City shall provide written authorization using this form. A separate form shall be used for each individual or firm authorized, and shall specifically note any restrictions upon the authorized person.

Project Name: Estin at Pocklin Location: Neve of Sunset BIVD and University Avenue Assessors Parcel Number(s): 017-276-007-000 Entitlements for which authorization is applicable (use permit, variance, tentative map, etc.):
Name of person and / or firm authorized to represent property owner (Please print):
Jeff Peinstein / Towne Development of Sacramento
Address: 11060 White Rock Rd.
City: Rancho Cordara State: CA Zip: 95670
Phone Number: 916 - 782 - 2424 Fax Number: 916 - 782 - 2666
Email Address: Spenstein a hotsac .com The above named person or firm is authorized as:
Agent () Buyer () Lessee ()
The above named person or firm is authorized to (check all that are applicable):
(
(
() Sign any and all papers in my stead, with the exception of the application form. The duration and validity of this authorization shall be:
() Unrestricted () Valid until:
Owners Authorization Signature & Date:
Signature Shirty 11 Mithane 6 MITTE Jour Bate: 3/27/23
Owners Name (Please Print): Shirley M. Mohamed and Joseph Hohamed Sc.
Owners Address: 4405 College Oak V.
City: Secretario State: CA Zip: 95841
Phone Number: 916 - 486 - 1630
Email Address: JIMenter prises avengan com

Universal Application Page 6 rev. 01/2020



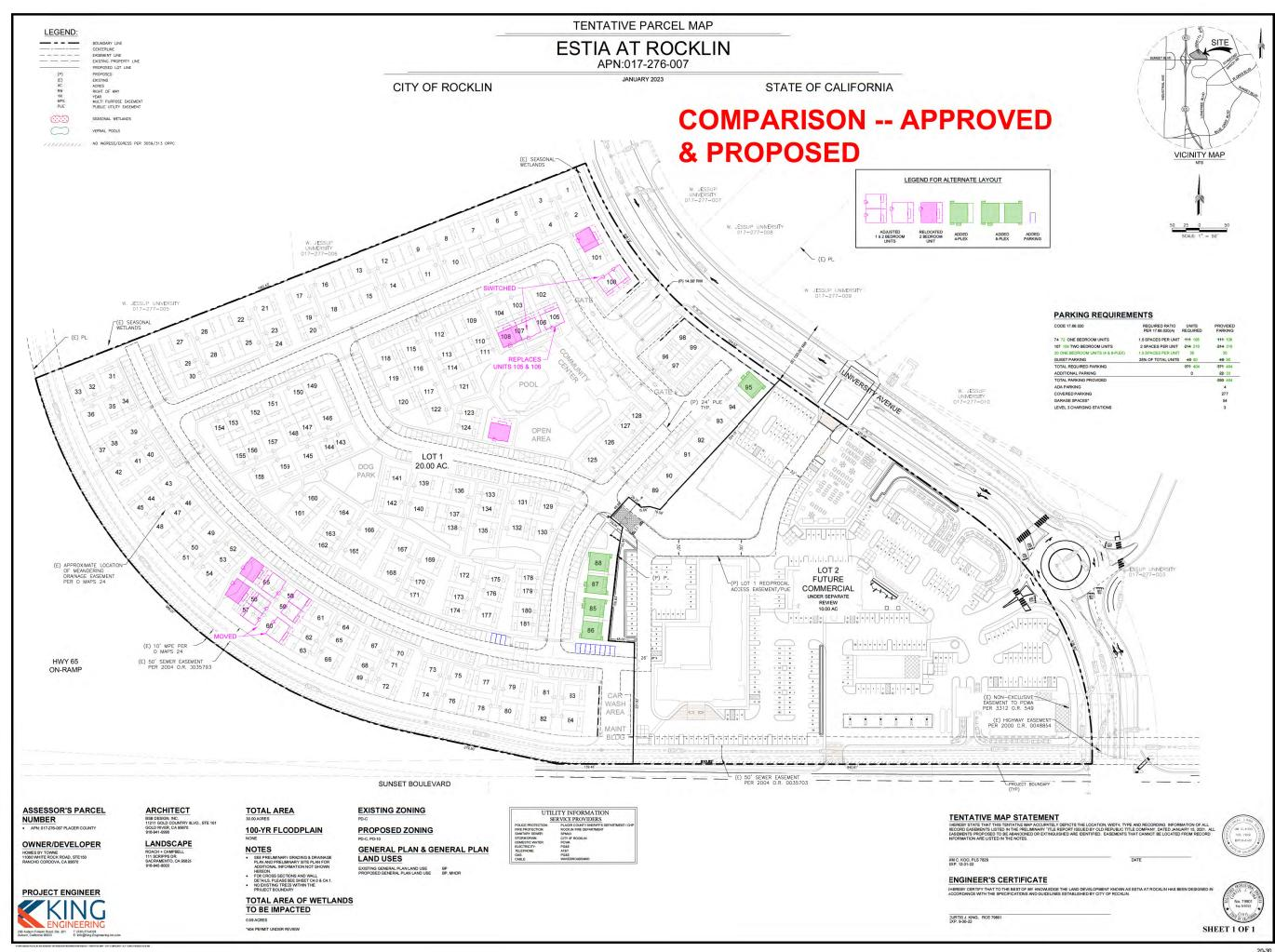
CONCRETE MASONRY UNIT

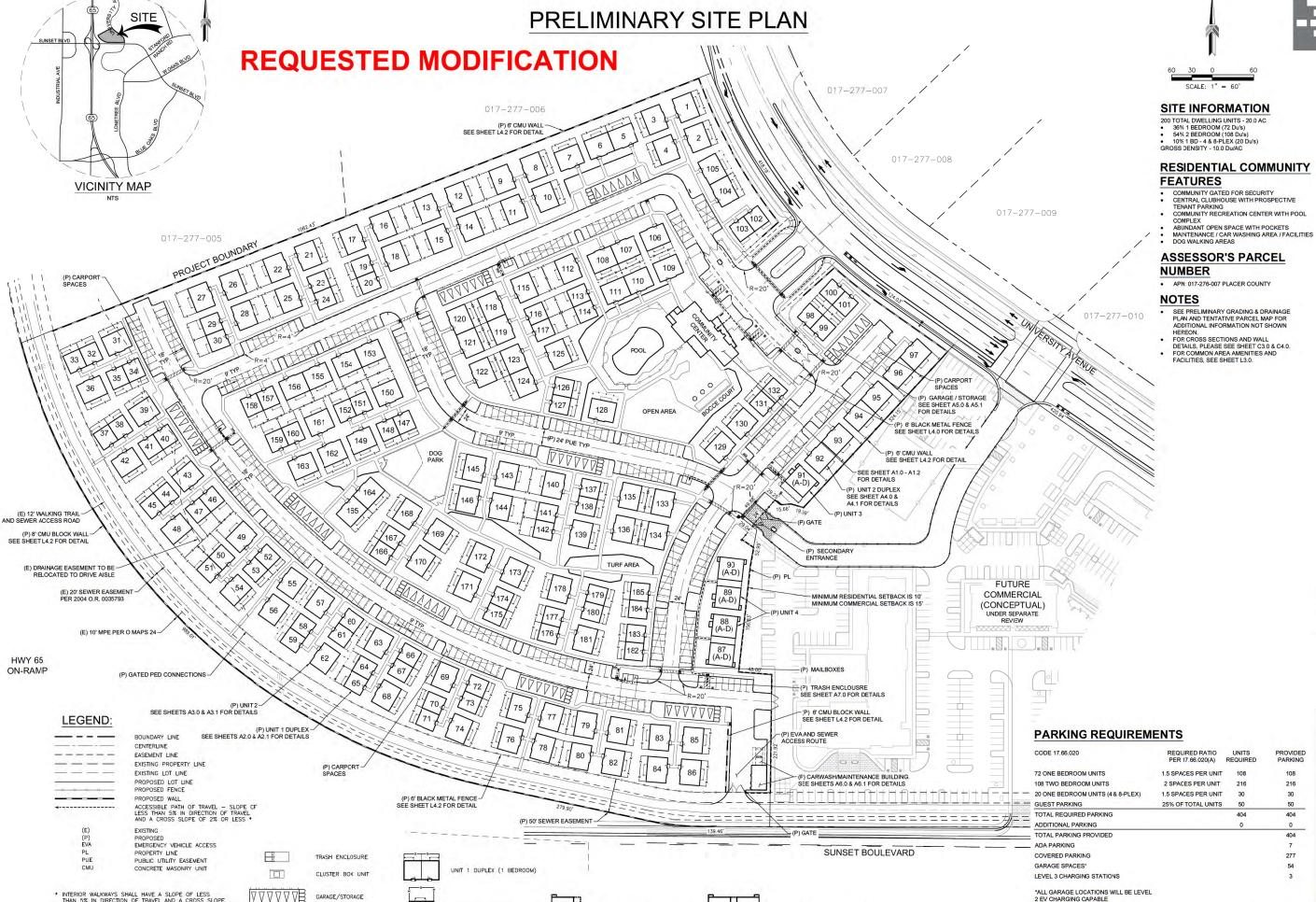
California

SR210296.

*ALL GARAGE LOCATIONS WILL BE LEVEL

2 EV CHARGING CAPABLE





UNIT 3 (4-PLEX - 1 BEDROOM)

UNIT 4 (8-PLEX - 1 BEDROOM)

* INTERIOR WALKWAYS SHALL HAVE A SLOPE OF LESS THAN 5% IN DIRECTION OF TRAVEL AND A CROSS SLOPE OF 2% OR LESS. ALL CURB RAMPS AT INTERIOR ALLEYS SHALL COMPLY WITH 2019 CBC 118-406.

77777

GARAGE/STORAGE

CONCRETE MASONRY UNIT



California

SR210296.

2023

SITE INFORMATION

RESIDENTIAL COMMUNITY

- COMMUNITY GATED FOR SECURITY



ഗ



Landscape

D Towne 2 S O

OH O Ĭ 0

216

30

404











PRELIMINARY LIGHTING PLAN



ALLEY POLE LIGHT BOLLARD LIGHT BUILDING MOUNTED LIGHT

Ш





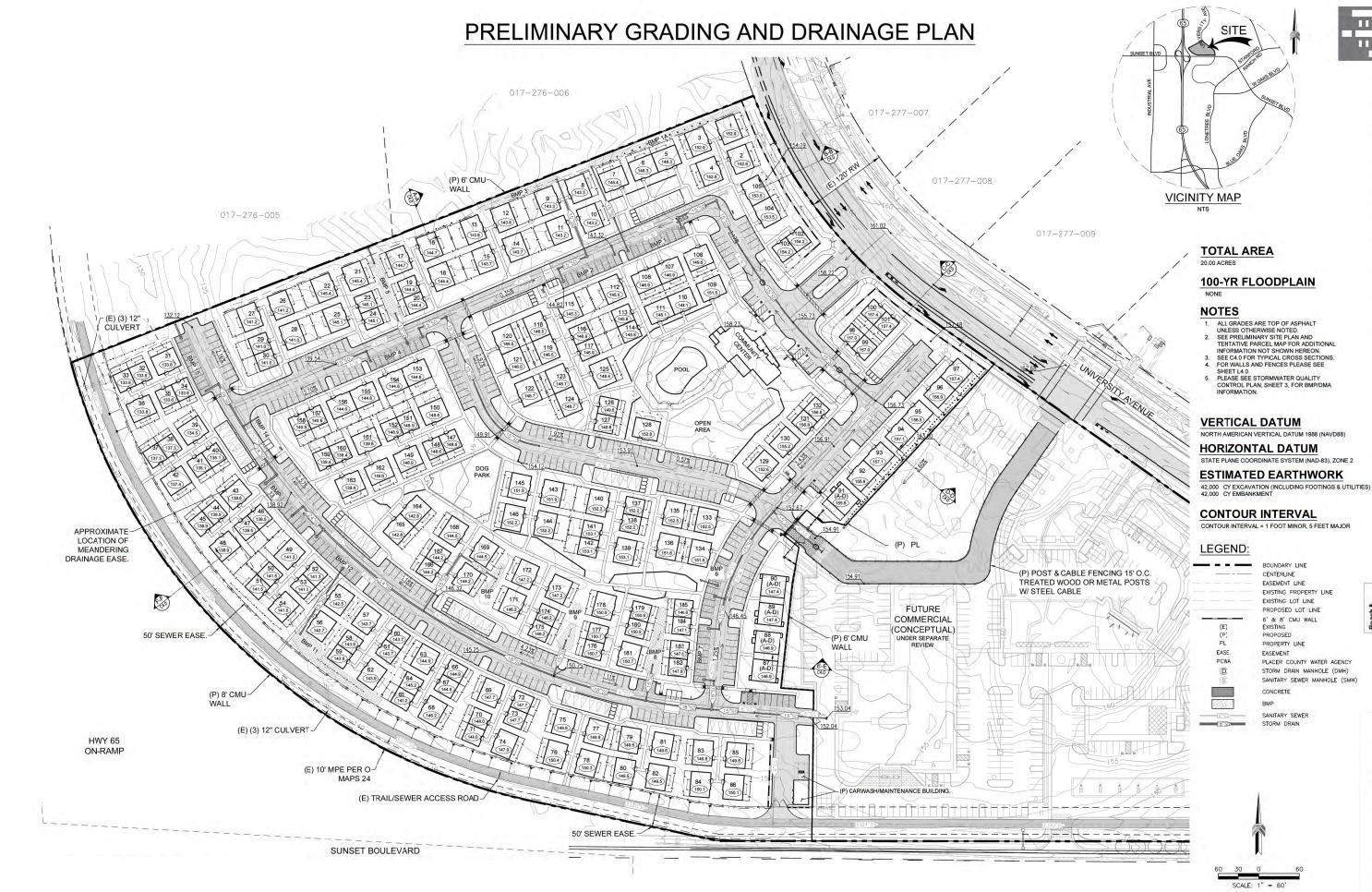
Landscape





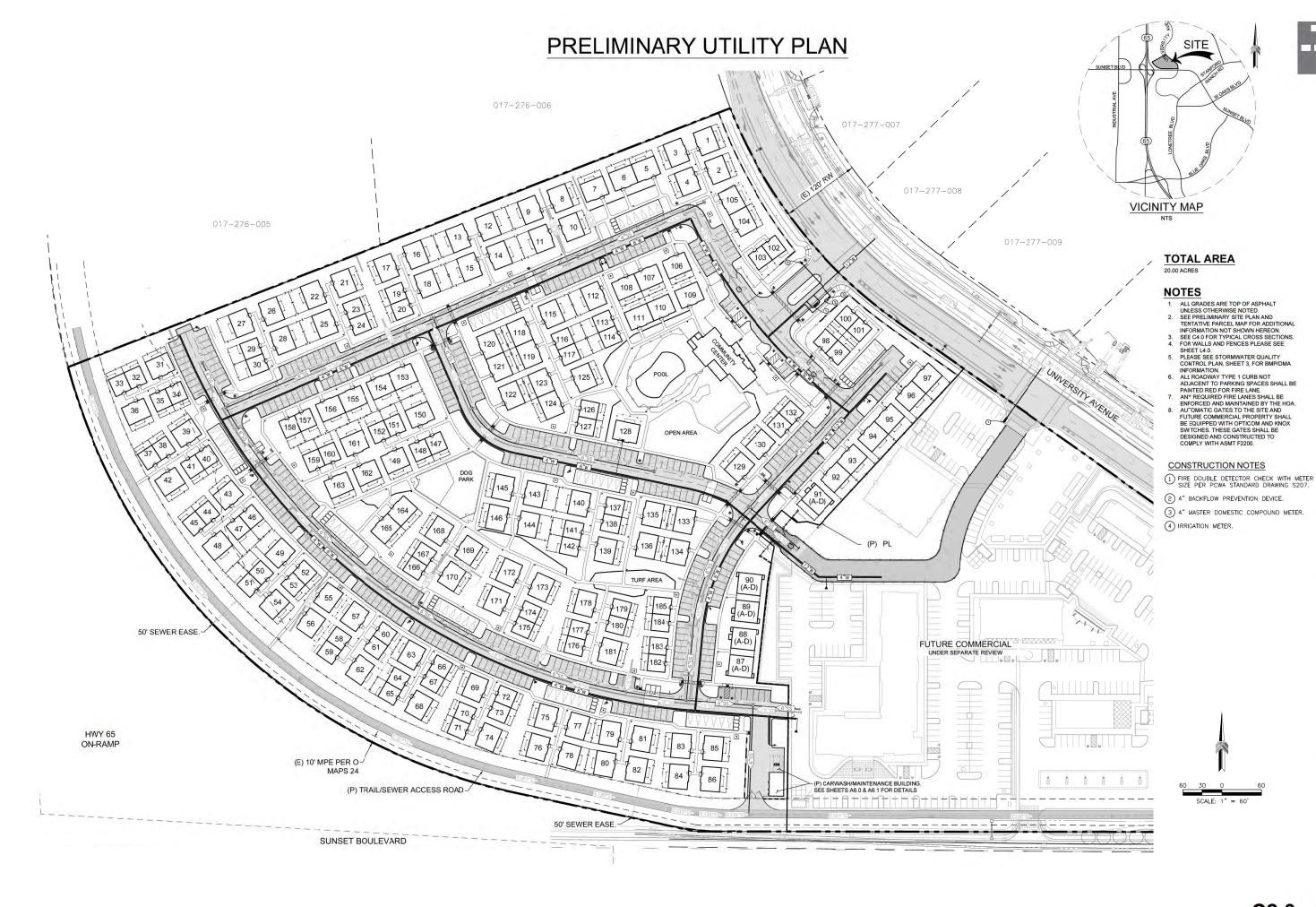


Towne by omes Rancho



S Ш





AT

TIA

S

Civil

Landscape

Towne

Homes

Rancho

s by To

All configurations of this luminaire meet the Acuity Brands' specification for chromatic consistency

This luminaire is A+ Certified when ordered with DTL® controls marked by a shaded background. DTL DLL equipped luminaires meet the A+ specification for luminaire to photocontrol interoperability1

This luminaire is part of an A+ Certified solution for ROAM® or XPoint™ Wireless control networks, providing out-of-the-box control compatibility with simple commissioning, when ordered with drivers and control options marked by a shaded background!

1. See ordering tree for details. A+ Certified Solutions for ROAM require the order of one ROAM node per luminaire. Sold Separately: Link to Roam; Link to DTL DLL

MRP LED

1.125 ft² (0.105 m²) 6-3/8" (16.2 cm) 32" (81.3 cm)

Luminaire Height: Overall Height:

Weight 37.5 lbs (max): (17 kg)


 PNMTDD3
 Part night, dim till dawn

 PNMT5D3
 Part night, dim 5 hrs 5

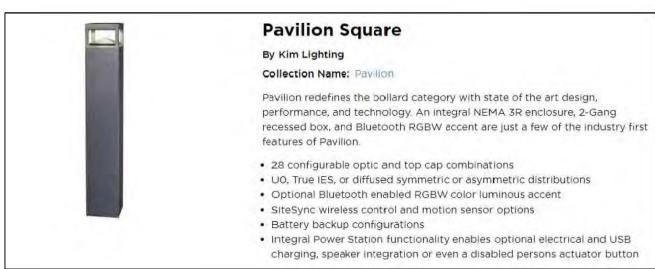
 PNMT6D3
 Part night, dim 6 hrs 5

 PNMT7D3
 Part night, dim 7 hrs 5
 One Lithonia Way • Conyers, Georgia 30012 • Phone: 800-705-SERV (7376) • www.lithonia.com @ 2011-2022 Apaity Brands Lighting, Inc. All rights reserved.


ALLEY POLE LIGHTING

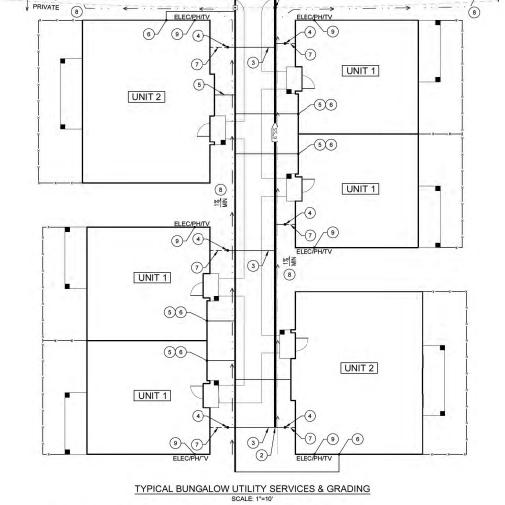


ALLEY POLE LIGHTING



BOLLARD LIGHTING





(6) 2" FIRE SERVICE.

9 ELECTRICAL PANEL

7) PRIVATE SEWER SERVICE LATERAL BY HOME BUILDER.

8) 1.0% MINIMUM TO 5.0% MAXIMUM SLOPE TO ALLEY

1)-

CONSTRUCTION NOTES

(1) 6"SS INVERT ELEVATION PER PLAN.

(2) 6" SS CLEANOUT, SEE DETAIL B.

(3) 4" PVC SDR 26 @ S=0.02 MIN.

(5) 2" DOMESTIC WATER SERVICE.

4 4" SS CLEANOUT

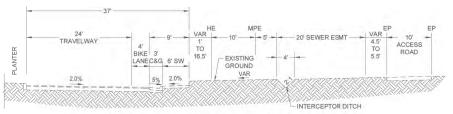
STREET -CENTERLINE

2% MIN

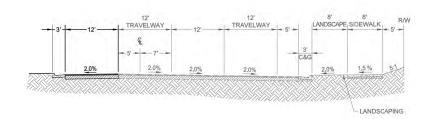
2% MIN

(2)

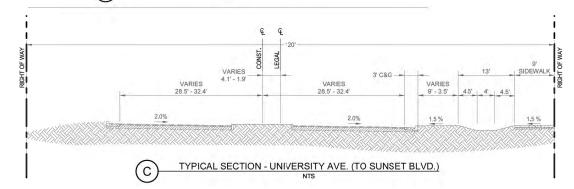
PRELIMINARY PLAN DETAILS

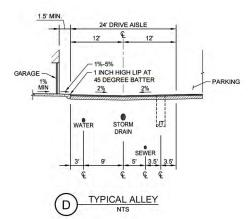


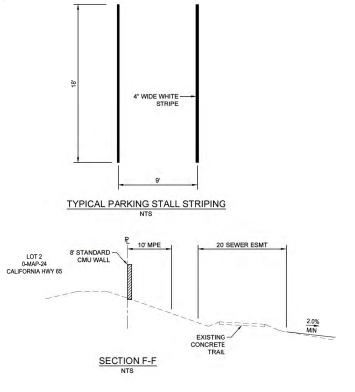
TYPICAL SECTION - SUNSET BLVD.

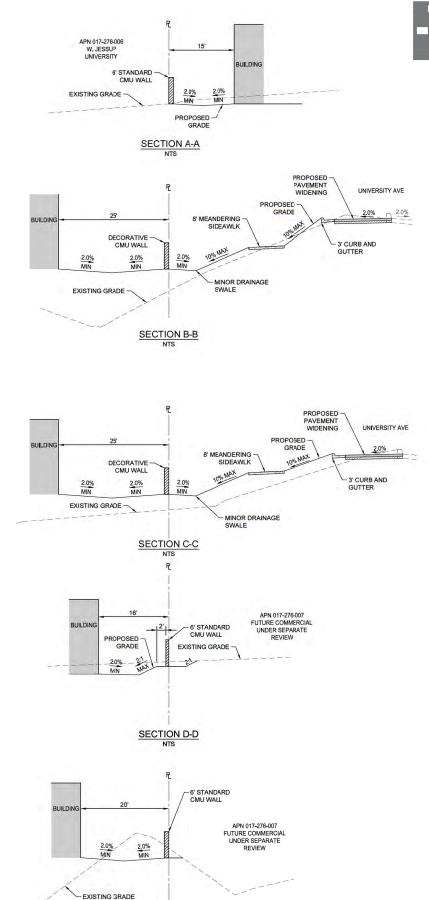


TYPICAL SECTION - UNIVERSITY AVE. 48'









SECTION E-E




ROCKLIN Rocklin, California

ESTIA AT









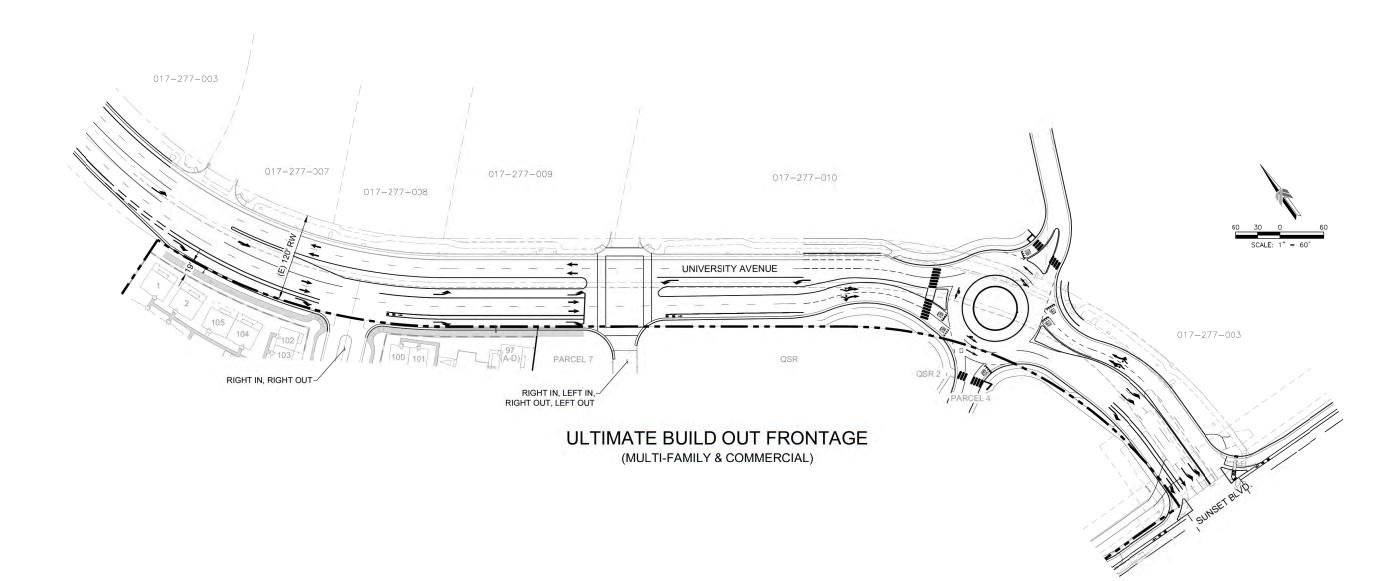
UNIVERSITY AVE FRONTAGE IMPROVEMENTS













AT ROCKLIN Rocklin, California

APRIL 2023 | SR210296.00

STIA

Ш

ENGINEERING ENGINEERING Civil





Landscape





2023 | SR210296.00

ROCKLIN Rocklin, California **ESTIA AT**

APRIL















ROCKLIN Rocklin, California

ESTIA AT

APRIL







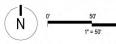




SUNSET BLVD.

Rocklin, 6





OVERALL PRELIMINARY LANDSCAPE PLAN | L1.0

Cordova,

California

CONCEPT PLANT SCHEDULE ONSITE

STREET TREES
TREES SELECTED FOR SHADE, DEEP ROOTING STRUCTURE, AND CANOPY GROWTH WITHIN SPACE AVAILABLE. TREE SELECTIONS FROM CITY OF ROCKLIN STD. TREE LIST AND TO MATCH EXISTING STREET TREE ON THE OPPOSITE SIDE OF THE STREET ACER RUBRUM 'OCTOBER GLORY' / OCTOBER GLORY RED MAPLE ULMUS PARVIEOLIA 'ATHENA' / ATHENA ELM (SML/EVERGREEN) ULMUS PROPINQUA 'JFS-BIEBERICH' TM / EMERALD SUNSHINE ELN ULMUS X 'ACCOLADE' / ACCOLADE ELM

ACCENT TREES
SMALLER SIZE SUITABLE FOR PLANTING ADJACENT HOMES. LOCATE WHERE SPACE
ALLOWS BETWEEN UNITS AND IN GREEN CORRIDORS. ADJACEN' TO FRONT DOOR OR WALK AS SHOWN

ARBUTUS UNEDO 'COMPACTA' / COMPACT STRAWBERRY TREE CERCIS CANADENSIS 'OKLAHOMA' / OKLAHOMA REDBUD CHIONANTHUS RETUSUS / CHINESE FRINGE TREE CHILDWAIN HOUSE I DUSSI'/ CHINISES PRINCE TIREE
CORNUS KOUSA I KOUSA DOGWOOD

LAGERSTROEMIA INDICA: "MUSIKOGEE" / MUSIKOGEE CRAPE MYR" LE
MAGNOLLA GRANDIELORA: LITTLE GEM / DWARF SOUTHERN MAGNOLIA
NYSSA SYLVATICA / TUPELO



SCREEN/BACKGROUND TREES
EVERGREEN SECONDARY TREES TO USE AS BACKDROP AND SCREENING MAGNOLIA GRANDIFLORA / SOUTHERN MAGNOLIA 15 GAL PODOCARPUS MACROPHYLLUS "MAKI" / MAKI PODOCARPUS QUERCUS VIRGINIANA / SOUTHERN LIVE OAK



SHADE TREES
TREES SELECTED FOR SHADE AND MODERATE CANOPY GROWTH, AND WITH FALL COLOR OR OTHER ATTRIBUTES.
ACER RUBRUM AUTUMN RED / AUTUMN RED MAPLE 15 GAL. 15 GAL. 15 GAL. 15 GAL. RAXINUS LATIFOLIA / OREGON ASH PLATANUS RACEMOSA 'ROBERTS' ROBERTS CALIFORNIA SYCAMORE ULMUS PROPINGUA 'JFS-BIEBERICH' TM / EMERALD SUNSHINE ELM ULMUS X 'ACCOLADE' / ACCOLADE ELM
ZELKOVA SERRATA 'VILLAGE GREEN' / SAWLEAF ZELKOVA



COLUMNAR TREES
TREES WITH UPRIGHT, FASTIGATE HABIT; USED AT NARROW AREAS OR ADJACENT

ACER RUBRUM 'BOWHALL' / BOWHALL MAPLE CARPINUS BETULUS 'COLUMNARIS' / COLUMNAR EUROPEAN HORNBEAM MAGNOLIA GRANDIFLORA 'LITTLE GEM' / DWARF SOUTHERN MAGNOLIA QUERCUS ROBUR 'FASTIGIATA' / PYRAMIDAL ENGLISH OAK 15 GAL. 15 GAL. 15 GAL. 15 GAL.



SCREEN SHRUBS
VERTICAL SCREENING SHRUBS: UPRIGHT HABIT, USED AGAINST WALLS, FENCES, 5 GAL. CALLISTEMON VIMINALIS SLIM TM / SLIM BOTTLEBRUSH CALLISTEMON VIMINALIS SLIM TM.; SLIM BOTTLEBRUSH LIGUISTEUM APPONICUM TEXANUM "WAX LEAP PRIVET PHOTINIA Y FRASER! / PHOTINIA PODOCARPUS MACROPHYLLIS MAK! / SHRUBBY YEW PRUNUS CAROLINIANA "COMPACTA" / DWARF CAROLINA LAUREL RHAPHIOLEPIS INDICA "LAGE VENAS" I MODIA HAWTHORN XYLOSMA CONGESTUM "COMPACTA" / COMPACT XYLOSMA





ENHANCED PLANTING AT ENTRY AREAS. TIGHTER PLANT SPACING AND FLOWER OR LEAF COLOR TO ACCENTUATE WALKWAYS. SHRUBS TO BE 5-GALLON, GROUND COVER TO BE 1-GALLON. SPACING AS SHOWN. REFER TO ENLARGEMENTS AND LEGEND ON SHEET L1.5.1 AND L1.5.3



SHRUBS AND GROUNDCOVER
SMALL SHRUBS AND GROUNDCOVER SELECTED FOR UNIQUE FOLIAGE OR FLOWERING CHARACTERISTICS. FREDOMINATELY LOW WATER USE. ABELIA X GRANDIFLORA 'CANYON CREEK' / GLOSSY ABELIA 5 GAL... AGAPANTHUS AFRICANUS 'BLUE' OR 'WHITE' / LILY OF THE NILE AGAPANTHUS AFRICANUS BLUE OR WHITE? LILY OF THE NILE BOUTELOUS AGACILIS ALMA" ALAIN BELUE GRAMA GRASS CAMELLIA SASANQUA SHISHI GASHRA', SHISHI GASHRA' ACMELLIA GISTUS PULVERULENTUS "SINDES" (FOCKAROS COLOREMA PULCHRUM TÜWARF PINK", TÜWARF PINK BEBEATH OF HEAVEN COTONEASTER LACTELS) I REO CUSTERBERBRY COTONEASTER DIANELLA REVOLUTA LUTTLE REV, LUTTLE REV FLAX LILY DIETES LEGATA LEDDIMICHEL TO DIETES VEGATA / FORTNIGHT LILY ESCALLONIA X'COMPACTA'/COMPACT ESCALLONIA HEMEROCALLIS X 'STELLA SUPREME' / STELLA SUPREME DAYLILY LAVANDULA DENTATA MUNSTEAD OR 'GOODWIN CREEK' / FRENCH LAVENDER LIGUSTRUM JAPONICUM 'TEXANUM' / WAX LEAF PRIVET LOMANDRA LONGIFOLIA / MAT RUSH LOWANDYA LOWISHOLD YMM I NOSH LOROPETALING CHINENSE RUBRUM 'RAZZLEBERRY' / PURPLE LEAF FRINGE FLOWER MUHLENBERGIA CAPILLARIS 'PINK CLOUD / PINK CLOUD PINK MUHLY GRASS MUHLENBERGIA DOUBLA / PINE MUHLY PENNISETUM X 'FAIRY TAILS' / EVERGREEN FOUNTAIN GRASS RHAPHIOLEPIS INDICA 'INDIAN PRINCESS' TM / INDIAN PRINCESS INDIAN HAWTHORNE RHAPHIOLEPIS INDICA 'PINK DANCER' / INDIAN HAWTHORNE RHAPHIOLEPIS UMBELLATA 'PINKIE' / PINK INDIAN HAWHORNE RHAPHIOLEPIS X 'MONTIC' / MAGESTIC BEAUTY INDIAN HAWTHORN WESTRINGIA FRUTICOSA / COAST ROSEMARY WESTRINGIA FRUTICOSA 'BLUE GEM' / COAST ROSEMARY



<u>BIORENTION AREA</u> PLANTS SUITED FOR PREIODIC INUNDATION OF WATER EVENTS. SIDE SLOPES WILL BE PLANTED WITH BUNCH GRASSES TO STABILIZE THE SLOPES. CAREX BARBERAE / SANTA BARBARA SEDGE CAREX NUDATA / CALIFORNIA BLACK-FLOWERING SEDGE DANTHONIA CALIFORNICA / CALIFORNIA OATGRASS LEYMUS TRITICOIDES / WILD RYE MUHLENBERGIA RIGENS / DEER GRASS



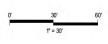
TURF / 90% DWARF FESCUE / 10% KENTUCKY BLUE.

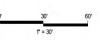


ALL GROUND MOUNTED GAS & ELECTRICAL METERS, AND EQUIPMENT SHALL BE SCREENED FROM VIEW WITH SHRUBS AND GROUNDCOVER. HVAC UNITS TO BE LOCATED WITHIN FENCEL REAR YARDS AT EACH UNIT.

4. TRASH ENCLOSURES SHALL BE SCREEN WITH VINES AND SHRUB PLANTING. 5. A STRONG MIX OF PLANTS LISTED IN THE PRELIMINARY PLANT LEGEND ARE REPRESENTATIVE OF THE PROPOSED PLANTS TO BE USED ON THE PROJECT LEGEND MAY BE MODIFIED IF AT TIME OF ORDERING AND/OR PLANTING SOME PLANT MATERIALS ARE NOT AVAILABLE AND ARE SUBJECT TO PRIOR APPROVAL BY THE PLANNING DEPARTMENT (OR CITY).

ENGINEERED WOOD FIBER ENGINEERED WOOD FIBER SURFACING WITHIN DOG PARK FENCING







Civil

15 GAL 15 GAL 15 GAL

15 GAL. 15 GAL 15 GAL 15 GAL. 15 GAL. 15 GAL.

California

Rocklin, \triangleleft

S

1 GAL. 1 GAL. 1 GAL. 1 GAL. 1 GAL.

SOD

RHAPHIOLEPIS INDICA 'INDIAN PRINCESS' TM / INDIAN PRINCESS INDIAN HAWTHORNE

GROUNDCOVER - SPMUD EASEMENT GROUNDCOVERS: SPREADING PLANTS, TYPICALLY EVERGREEN, AS FOREGROUND

ACACIA REDUCENS TOW BOY' LOW BOY BANK CA ICLAW

ARCTOSTAPH/LOS Y-EMERALD CAPPET / BMERALD CARPET MANZANITA
BULBINE FRUTESCENS / STALKED BULBINE

COTONEASTER DAMMER! LOWFAST / LOWFAST BEARBERRY COTONEASTER
JUNIPERUS HORIZOTABL'S BLUE RUG' / BLUE RUG JUNIPER
ROSA X'MEL'ORLAND'TM / MITTE DRIFT GROUNDCOVER ROSE
ROSMARINUS OFF: HUNTINGTON CARPET / PROSTRATE ROSEMARY

TRACHEL (DEPOMIL IN LABOMADIES / STAP LA BOMINE)

RHAPHIOLEPIS INDICA 'PINK DANCER' / INDIAN HAWTHORNE

ACACIA REDOLENS 'LOW BOY' / LOW BOY BANK CATCLAW

TRACHELOSPERMUM JASMINOIDES / STAR JASMINE

WESTRINGIA FRUTICOSA / COAST ROSEMARY WESTRINGIA FRUTICOSA 'BLUE GEM' / COAST ROSEMARY

AND TURF SUBSTITUTE.

RHAPHIOLEPIS UMBELLATA 'PINKIE' / PINK INDIAN HAWHORNE

RHAPHIOLEPIS X 'MONTIC' / MAGESTIC BEAUTY INDIAN HAWTHORN

SOME PLANT MATERIALS ARE NOT AVAILABLE AND ARE SUBJECT TO PRIOR APPROVAL BY THE PLANNING DEPARTMENT (OR CITY).

5 GAL 5 GAL 5 GAL 5 GAL 5 GAL 5 GAL 5 GAL

1 GAL. 1 GAL. 1 GAL. 1 GAL. 2 GAL. 1 GAL. 1 GAL.

CONCEPT PLANT SCHEDULE ONSITE

STREET TREES TREES SELECTED FOR SHADE, DEEP ROOTING STRUCTURE, AND CANOPY GROWTH WITHIN SPACE AVAILABLE. TREE SELECTIONS FROM CITY OF ROCKLIN STD. TREE LIST AND TO MATCH EXISTING STREET TREE ON THE OPPOSITE SIDE OF THE STREET ACER RUBRUM 'OCTOBER GLORY' / OCTOBER GLORY RED MAPLE ULMUS PARVIEOLIA 'ATHENA' / ATHENA ELM (SMI /EVERGREEN) LILMUS PROPINOLIA "IES-BIERERICH" TM / EMERAL D SUNSHINE ELM ULMUS X'ACCOLADE' / ACCOLADE ELM

ACCENT TREES SMALLER SIZE SUITABLE FOR PLANTING ADJACENT HOMES. LOCATE WHERE SPACE ALLOWS BETWEEN UNITS AND IN GREEN CORRIDORS. ADJACENT TO FRONT DOOR

OR WALK AS SHOWN ARBUTUS UNEDO 'COMPACTA' / COMPACT STRAWEERRY TREE 15 GAL 15 GAL 15 GAL 15 GAL 15 GAL 15 GAL CERCIS CANADENSIS 'OKLAHOMA' / OKLAHOMA REDBUD CHIONANTHUS RETUSUS / CHINESE FRINGE TREE CORNIIS KOUSA / KCUSA DOGWOOD CORNUS KOUSA / KUSA DOGWOOD LAGERSTROEMIA INDICA "MUSKOGEE" / MUSKOGEE CRAPE MYRTLE MAGNOLIA GRANDIFLORA 'LITTLE GEM' / DWARF SOUTHERN MAGNOLIA NYSSA SYLVATICA / TUPELO

SCREEN/BACKGROUND TREES
EVERGREEN SECONDARY TREES TO USE AS BACKDROP AND SCREENING MAGNOLIA GRANDIFLORA / SOUTHERN MAGNOLIA 15 GAL PODOCARPUS MACROPHYLLUS 'MAKI' / MAKI PODOCARPUS QUERCUS VIRGINIANA / SOUTHERN LIVE OAK

SHADE TREES
TREES SELECTED FOR SHADE AND MODERATE CANOPY GROWTH, AND WITH FALL COLOR CR OTHER ATTRIBUTES. ACER RUBRUM 'AUTUMN RED' / AUTUMN RED MAPLE FRAXINUS LATIFOLIA / OREGON ASH PLATANUS RACEMOSA 'ROBERTS' / ROBERTS CALIFORNIA SYCAMORE ULMUS PROPINQUA 'JFS-BIEBERICH' TM / EMERALD SUNSHINE ELM ULMUS X'ACCOLADE / ACCOLADE ELM ZELKOVA SERRATA VILLAGE GREEN: / SAWLEAF ZELKOVA

COLUMNAR TREES
TREES WITH UPRIGHT, FASTIGATE HABIT; USED AT NARROW AREAS OR ADJACENT ACER RUBRUM 'BOWHALL' / BOWHALL MAPLE 15 GAL. 15 GAL. 15 GAL. 15 GAL. CARPINUS BETULUS 'COLUMNARIS' / COLUMNAR EJROPEAN HORNBEAM MAGNOLIA GRANDIFLORA 'LITTLE GEM' / DWARF SOUTHERN MAGNOLIA OLIERCIE ROBLIR 'EASTIGIATA' / PYRAMIDAL ENGLISH OAK

SCREEN SHRUBS
VERTICAL SCREENING SHRUBS: UPRIGHT HABIT, USED AGAINST WALLS, FENCES, 5 GAL 5 GAL 5 GAL 5 GAL 5 GAL 5 GAL CALLISTEMON VIMINALIS SLIM TM / SLIM BOTTLEBRUSH CALLISTEMON VIMINALIS S.IM TM / SLIM BOTTLEBRUSH LIGUSTRUM, JAPONICUM TEXANUM / WAXLEAF PRIVET PHOTINIA Y FRASERI / PHOTINIA PODOCARPUS MACROPHYLLUS MAKI / SHRUBBY YEW PRUNUS CAROLINIANA COMPACTA / DWARF CAROLINA LAUREL RHAPHICLEBIS INDICA "JACK EVAMS" / IMDIAN HAWTHORN XYLOSMA CONGEST.IM "COMPACTA" / COMPACT X'LOSMA

VINES TO BE PLANTED AGAINST TRASH ENCLOSURES AND CMU WALLS (AS APPLICABLE) FOR SCREENING FICUS PUMILA / CREEPING FIG LONICERA X 'FREEDOM' / FREEDOM HONEYSUCKLE RACHELOSPERMUM JASMINOIDES / CHINESE STAR JASMINE

ENHANCED PLANTING AT ENTRY AREAS. TIGHTER PLANT SPACING AND FLOWER OR LEAF COLOR TO ACCENTUATE WALKWAYS. SHRUES TO BE 5-GALLON, GROUND COVER TO BE 1-GALLON. SPACING AS SHOWN. REFER TO ENLARGEMENTS AND LEGEND ON SHEET L1.5.1 AND L1.5.3

SHRUBS AND GROUNDCOVER SELECTED FOR UNIQUE FOLIAGE OR FLOWERING CHARACTERISTICS. PREDOMINATELY LOW WATER USE. ABELIA X GRANDIFLORA 'CANYON CREEK' / GLOSSY ABELIA 5 GAL. AGAPANTHUS AFRICANUS 'BLUE' OR 'WHITE' / LILYOF THE NILE AGAPANHUS AFRICANUS BLUE OR WHITE? JILLYOF THE NILE
BOUTELOUA GRACILG SALMA' ALMA BLUE GRAMA GRASS
CAMELLIA SASANQUA 'SHISHI GASHIRA' SHISHI GASHIRA' CAMELLIA
GSTUS PÜLVERULENTUS 'SUNSET' FOOKOROS
COLEONEMA PULCHEUN TOWARF PINK' (DWARF PINK BREATH OF HEAVEN
COTONEASTER LACTEUS / RED CUSTERBERRY COTONEASTER
DIAMELLA REVOLUTA' LITTLE REV / LITTLE REV FLAX LILY
DIETEELWEGAT, GOSTMICHT LITTLE
DIETEELWEGA DIETES VEGATA / FORTNIGHT LILY ESCALLONIA X 'COMPACTA' / COMPACT ESCALLONIA HEMEROCALLIS X 'STELLA SUPREME' / STELLA SUPREME DAYLILY LAVANDULA DENTATA 'MUNSTEAD' OR 'GOODWIN CREEK' / FRENCH LAVENDER LIGUSTRUM JAPONICUM 'TEXANUM' / WAX LEAF PRIVET LOMANDRA LONGIFOLIA / MAT RUSH 5 GAL. LOMAND'A LONGIFOLIA / MAT RUSH
LOROPETALIM CHIENDER UBBRUM TAZZILEBERRY' / PURPLE LEAF FRINGE FLOWER
MUHLENBERGIA CAPILLARIS 'PINK CLOUD' / PINK CLOUD PINK MUHLY GRASS
MUHLENBERGIA DUBIA / PINE MUHLY
PENNISETUM Y-FAIRY TAILS' / EVERGREEN FOUNTAIN GRASS
RHAPHICLEPIS INDICA 'INDIAN PRINCESS' TM / INDIAN PRINCESS INDIAN HAWTHORNE RHAPHICLEPIS INDICA 'PINK DANCER' / INDIAN HAV/THORNE RHAPHICLEPIS UMBELLATA 'PINKIE' / PINK INDIAN HAWHORNE RHAPHICLEPIS X 'MONTIC' / MAGESTIC BEAUTY INDIAN HAWTHORN WESTRINGIA FRUTICOSA / COAST ROSEMARY



TURF / 90% DWARF FESCUE / 10% KENTUCKY BLUE

ENGINEERED WOOD FIBER ENGINEERED WOOD FIBER SURFACING WITHIN DOG PARK FENCING



California

Rocklin,

V

 \triangleleft

S

15 GAL. 15 GAL. 15 GAL. 15 GAL. 15 GAL. 15 GAL.





Landscape

P own þ

California S ome rdova,







ROSMARINUS OFF. 'HUNTINGTON CARPET' / PROSTRATE ROSEMARY TRACHELOSPERMUM JASMINOIDES / STAR JASMINE

CONCEPT PLANT SCHEDULE ONSITE

STREET TREES TREES SELECTED FOR SHADE, DEEP ROOTING STRUCTURE, AND CANOPY GROWTH WITHIN SPACE AVAILABLE. TREE SELECTIONS FROM CITY OF ROCKLIN STD. TREE LIST AND TO MATCH EXISTING STREET TREE ON THE OPPOSITE SIDE OF THE STREET ACER RUBRUM 'OCTOBER GLORY' / OCTOBER GLORY RED MAPLE ULMUS PARVIEOLIA "ATHENA" / ATHENA ELM (SML/EVERGREEN) ULMUS PROPINQUA 'JFS-BIEBERICH' TM / EMERALD SUNSHINE ELN ULMUS X 'ACCOLADE' / ACCOLADE ELM

ACCENT TREES
SMALLER SIZE SUITABLE FOR PLANTING ADJACENT HOMES. LOCATE WHERE SPACE ALLOWS BETWEEN UNITS AND IN GREEN CORRIDORS. ADJACENT TO FRONT DOOR

OR WALK AS SHOWN ARBUTUS UNEDO 'COMPACTA' / COMPACT STRAWBERRY TREE CERCIS CANADENSIS 'OKLAHOMA' / OKLAHOMA REDBUD CHIONANTHUS RETUSUS / CHINESE FRINGE TREE CORNUS KOUSA / KOUSA DOGWOOD CORNUS KOUSA / KOUSA DOGWOOD LAGERSTROEMIA INDICA "MUSKOGEE" / MUSKOGEE CRAPE MYR'LE MAGNOLIA GRANDIFLORA 'LITTLE GEM' / DWARF SOUTHERN MAGNOLIA NYSSA SYLVATICA / TUPELO

SCREEN/BACKGROUND TREES
EVERGREEN SECONDARY TREES "O USE AS BACKDROP AND SCREENING MAGNOLIA GRANDIFLORA / SOUTHERN MAGNOLIA PODOCARPUS MACROPHYLLUS 'MAKI' / MAKI PODOCARPUS QUERCUS VIRGINIANA / SOUTHERN LIVE OAK

SHADE TREES
TREES SELECTED FOR SHADE AND MODERATE CANOPY GROWTH, AND WITH FALL COLOR OR OTHER ATTRIBUTES.
ACER RUBRUM AUTUMN RED / AUTUMN RED MAPLE 15 GAL. 15 GAL. 15 GAL. 15 GAL. RAXINUS LATIFOLIA / OREGON ASH PRAZINUS LA HPULIA / DREGON ASH
PLATANUS RACEMOSA ROBERTS ' ROBERTS CALIFORNIA SYCAMORE
ULMUS PROPINQUA 'JFS-BIEBERIC-I' TM / EMERALD SUNSHINE ELM ULMUS X 'ACCOLADE' / ACCOLADE ELM
ZELKOVA SERRATA 'VILLAGE GREEN' / SAWLEAF ZELKOVA

COLUMNAR TREES
TREES WITH UPRIGHT, FASTIGATE HABIT; USED AT NARROW AREAS OR ADJACENT ACER RUBRUM 'BOWHALL' / BOWHALL MAPLE ACER NOROW DOWNNEL OWN ALL MAPLE

CARPINUS BETULUS 'COLUMNARIS' / COLUMNAR EUROPEAN HORNBEAM
MAGNOLIA GRANDIFLCRA 'LITTLE GEM / DWARF SOUTHERN MAGNOLIA
QUERCUS ROBUR 'FASTIGIATA' / FYRAMIDAL ENGLISH OAK 15 GAL. 15 GAL. 15 GAL. 15 GAL.

SCREEN SHRUBS VERTICAL SCREENING SHRUBS: UPRIGHT HABIT, USED AGAINST WALLS, FENCES, 5 GAL. CALLISTEMON VIMINALIS SLIM TM / SLIM BOTTLEBRUSH CALLISTEMON VIMINALIS SLIM TM.; SLIM BOTTLEBRUSH LIGUSTRUM APONICUM TEXANUM "WAX LEAP FRIVET PHOTINIA Y FRASER! (PHOTINIA PODOCARPUS MACROPHYLUS MAK! SHRUBBY YEW PRUNUS CAROLINIANA "COMPACTA! OWNAFF CAROLINA LAUREL RHAPHIOLEPIS MOICA "LACK EVANS"; IMDAM HAWTHORN XYLOSMA CONGESTUM "COMPACTA" / COMPACT XYLOSMA

<u>VINES</u> VINES TO BE PLANTED AGAINST TRASH ENCLOSURES AND CMU WALLS (AS VINES TO BE PLANT LEMANNESS IN THE MEDICUSORES AND OR APPLICABLE) FOR SCREENING. FICUS PUMILA / CREEPING FIG LONICERA X FREEDOM FREEDOM HONEYSUCKLE TRACHELOSPERMUM JASMINOIDES / CHINESE STAR JASMINE

ENHANCED PLANTING AT ENTRY AREAS. TIGHTER PLANT SPACING AND FLOWER OR LEAF COLOR TO ACCENTUATE WALKWAYS. SHRUBS TO BE 5-GALLON, GROUND COVER TO BE 1-GALLON, SPACING AS SHOWN, REFER TO ENLARGEMENTS AND LEGEND ON SHEET L1.5.1 AND L1.5.3

SHRUBS AND GROUNDCOVER
SMALL SHRUBS AND GROUNDCOVER SELECTED FOR UNIQUE FOLIAGE OR
FLOWERING CHARACTERISTICS. FREDOMINATELY LOW WATER USE. ABELIA X GRANDIFLORA 'CANYON CREEK' / GLOSSY ABELIA 5 GAL... AGAPANTHUS AFRICANUS 'BLUE' OR 'WHITE' / LILY OF THE NILE AGAPANTHUS AFRICANUS BLUE OR WHITE? LILLY OF THE NILE BOUTELOUS AGACILIS ALLMA "JAIN BELUE GRANG AGASS CAMELLIA SASANQUA SHISHI GASHRA', SHISHI GASHRA CAMELLIA GISTUS PULVERULENTUS "SINDES" I PROCKATOS COLOREMA PULCHRUM "DWARF PINK", I DWARF PINK BEBEATH OF HEAVEN COTONEASTER LACTELS! A REC LUSTERRERPRY COTONEASTER DIANELLA REVOLUTA LUTTLE REV. / LITTLE REV. FLAX LILY DIETES LACTED A LEGOTIMICHT LOTTER SET ALL MEDITAL PROCESS. DIETES VEGATA / FORTNIGHT LILY ESCALLONIA X'COMPACTA'/COMPACT ESCALLONIA HEMEROCALLIS X 'STELLA SUPREME' / STELLA SUPREME DAYLILY LAVANDULA DENTATA MUNSTEAD OR 'GOODWIN CREEK' / FRENCH LAVENDER LIGUSTRUM JAPONICUM 'TEXANUM' / WAX LEAF PRIVET LOMANDRA LONGIFOLIA / MAT RUSH LOWARDOR LOWIS CLAY MAIN 1034 LOOP LOOP THE TRINGE FLOWER MUHLENBERGIA CAPILLARIS "PINC CLOUD / PINK CLOUD PINK MUHLY GRASS MUHLENBERGIA CAPILLARIS "PINC CLOUD / PINK CLOUD PINK MUHLY GRASS MUHLENBERGIA DOBIA! / PINE MUHLY PENNISETUM X "FAIRY TAILS" / EVERGREEN FOUNTAIN GRASS RHAPHIOLEPIS INDICA 'INDIAN PRINCESS' TM / INDIAN PRINCESSINDIAN HAWTHORNE RHAPHIOLEPIS INDICA 'PINK DANCER' / INDIAN HAWTHORNE RHAPHIOLEPIS UMBELLATA 'PINKIE' / PINK INDIAN HAWHORNE RHAPHIOLEPIS X 'MONTIC' / MAGESTIC BEAUTY INDIAN HAWTHORN WESTRINGIA FRUTICOSA / COAST ROSEMARY

<u>BIORENTION AREA</u> PLANTS SUITED FOR PREIODIC INUNDATION OF WATER EVENTS. SIDE SLOPES WILL BE PLANTED WITH BUNCH GRASSES TO STABILIZE THE SLOPES. 1 GAL. 1 GAL. 1 GAL. 1 GAL. 1 GAL. CAREX BARBERAE / SANTA BARBARA SEDGE CAREX NUDATA / CALIFORNIA BLACK-FLOWERING SEDGE DANTHONIA CALIFORNICA / CALIFORNIA OATGRASS

TURF / 90% DWARF FESCUE / 10% KENTUCKY BLUE.

ENGINEERED WOOD FIBER ENGINEERED WOOD FIBER SURFACING WITHIN DOG PARK FENCING

WESTRINGIA FRUTICOSA 'BLUE GEM' / COAST ROSEMARY









15 GAL 15 GAL 15 GAL

15 GAL. 15 GAL 15 GAL 15 GAL. 15 GAL. 15 GAL. 15 GAL.

15 GAL

15 GAL. 15 GAL.

California Rocklin, \triangleleft

S

Civil

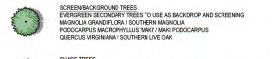




Landscape P OWN California

SOD

PT PLANT SCHEDULE ONSITE	
STREET TREES TREES SELECTED FOR SHADE, DEEP ROOTING STRUCTURE, AND CANOPY GROWTH WITHIN SPACE AVAILABLE. TREE SELECTIONS FROM CITY OF ROCKLIN STD. TREE LIST AND TO MATCH EXISTING STREET TREE ON THE OPPOSITE SIDE OF THE STREET ACER RUBRUM'OCTOBER GLORY! OCTOBER GLORY RED MAPLE ULMUS PRAVIFOLIA 'ATHENA' / ATHENA ELM (SML/EVERGREEN) ULMUS PROPINCIUA 'JFS-BIEBERICH' TM; EMERALD SUNSHINE ELM ULMUS X'ACCOLADE'; ACCOLADE ELM	15 GAL. 15 GAL 15 GAL. 15 GAL.
ACCENT TREES SMALLER SIZE SUITABLE FOR PLANTING ADJACENT HOMES. LOCATE WHERE SPACE ALLOWS BETWEEN UNITS AND IN GREEN CORRIDORS. ADJACENT TO FRONT DOOR OR WALK AS SHOWN ARBUTUS UNEDO 'COMPACTA' / COMPACT STRAWBERRY TREE CERCIS CANADENSIS' OKLAHOMA' / OKLAHOMA FEDBUD CHIONANTHUS RETUSUS / CHINESE FRINGE TREE CORNUS KOUSA' / KOUSA' DOGWOOD LAGERSTROEMAI NOICA' MUSKOGEE' / MUSKOGEE CRAPE MYR'LE MAGNOLIA GRANDIFLORA' LITTLE 9EM' / DWARF SOUTHERN MAGNOLIA NYSSA SYLVATICA / TUPELO	15 GAL. 15 GAL 15 GAL 15 GAL. 15 GAL. 15 GAL.
	STREET TREES TREES SELECTED FOR SHADE, DEEP ROOTING STRUCTURE, AND CANOPY GROWTH WITHIN SPACE AVAILABLE. TREE SELECTIONS FROM CITY OF ROOKLIN STD. TREE LIST AND TO MATCH EXISTING STREET TREE ON THE OPPOSITE SIDE OF THE STREET ACCER RUBRUM OCTOBER GLORY OCTOBER GLORY RED MANLE ULMUS PARVIPCOLA 'ATHENA' / ATHENA ELM (SMUZEVERGREEN) ULMUS PROPINIOUA 'ATS-BIBERICH' THI / EMERALD SUNSHINE ELM ULMUS RY COLLADE ', ACCOLADE ELM ACCENT TREES SMALLER SIZE SUITABLE FOR PLAYTING ADJACENT HOMES. LOCATE WHERE SPACE ALLOWS SETWEEN UNITS AND IN GREEN CORRIDORS. ADJACEN' TO FRONT DOOR OR WALK AS SHOWN ARBUTUS UNEDO COMPACTA / COMPACT STRAWBERRY TREE CERCIS CANADENSIS 'OKLAHOMA' / OKLAHOMA REDBUD CHIONANTHUS RETUSIS / CHINESE FRINGE TREE CORNUS KOUSA (KOUSA DOOWOOD) LAGERSTROEMIA INDICA' MUSKOGEE / MUSKOGEE CRAPE MYR'LE MAGNOLIA GRANDHIC CAN 'LITTE GENT / DWARF SOUTHERN MAGNOLIA



	- M	SHADE TREES TREES SELECTED FOR SHADE AND MODERATE CANOPY GROWTH, AND WITH FALL COLOR OR OTHER ATTRIBUTES.	
	5 . 5		45.041
		ACER RUBRUM 'AUTUMN RED' / AUTUMN RED MAPLE	15 GAL.
		FRAXINUS LATIFOLIA / OREGON ASH	15 GAL.
	4- 3	PLATANUS RACEMOSA'ROBERTS' ROBERTS CALIFORNIA SYCAMORE	15 GAL.
		ULMUS PROPINQUA 'JFS-BIEBERICH' TM / EMERALD SUNSHINE ELM	15 GAL.
		ULMUS X 'ACCOLADE' / ACCOLADE ELM	15 GAL.
		ZELKOVA SERRATA 'VILLAGE GREEN' / SAWLEAF ZELKOVA	15 GAL.
20			

had	TREES WITH UPRIGHT, FASTIGATE HABIT; USED AT NARROW AREAS OR ADJACENT TO BUILDINGS.	
1	ACER RUBRUM 'BOWHALL' / BOWHALL MAPLE	15 GAL.
13	CARPINUS BETULUS 'COLUMNARIS' / COLUMNAR EUROPEAN HORNBEAM	15 GAL.
The state of the s	MAGNOLIA GRANDIFLORA 'LITTLE GEM' / DWARF SOUTHERN MAGNOLIA	15 GAL.
	QUERCUS ROBUR 'FASTIGIATA' / FYRAMIDAL ENGLISH OAK	15 GAL.
	QUERCUS VIRGINIANA 'SKY CLIMBER' / SKY CLIMBER SOUTHERN LIVE OAK	15 GAL.
()	SCREEN SHRUBS	

SCREEN SHRUBS	
VERTICAL SCREENING SHRUBS: UPRIGHT HABIT, USED AGAINST WALLS, FENCES,	
ETC.	
CALLISTEMON VIMINALIS SLIM TM / SLIM BOTTLEBRUSH	5
LIGUSTRUM JAPONICUM 'TEXANUM' / WAX LEAF PRIVET	5
PHOTINIA X FRASERI / PHOTINIA	5
PODOCARPUS MACROPHYLLUS MAKI / SHRUBBY YEW	5
PRUNUS CAROLINIANA 'COMPACTA' / DWARF CAROLINA LAUREL	5
RHAPHIOLEPIS INDICA 'JACK EVANS' / INDIAN HAWTHORN	5
XYLOSMA CONGESTUM 'COMPACTA' / COMPACT XYLOSMA	5
VINES	
VINES TO BE PLANTED AGAINST TRASH ENCLOSURES AND CMU WALLS (AS	

1	VINES	
	VINES TO BE PLANTED AGAINST TRASH ENCLOSURES AND CMU WALLS (AS APPLICABLE) FOR SCREENING.	
	FICUS PUMILA / CREEPING FIG	
	LONICERA X 'FREEDOM' / FREEDOM HONEYSUCKLE	
	TRACHELOSPERMUM JASMINOIDES / CHINESE STAR JASMINE	

SHRUBS AND GROUNDCOVER	
SMALL SHRUBS AND GROUNDCOVER SELECTED FOR UNIQUE FOLIAGE OR	
FLOWERING CHARACTERISTICS. FREDOMINATELY LOW WATER USE.	
ABELIA X GRANDIFLORA 'CANYON CREEK' / GLOSSY ABELIA	5 0
AGAPANTHUS AFRICANUS 'BLUE' OR 'WHITE' / LILY OF THE NILE	5 0
BOUTELOUA GRACILIS'ALMA' / ALMA BLUE GRAMA GRASS	5 0
CAMELLIA SASANQUA 'SHISHI GASHIRA' / SHISHI GASHIRA CAMELLIA	5 0
CISTUS PULVERULENTUS 'SUNSET' / ROCKROSE	5 0
COLEONEMA PULCHRUM 'DWARF PINK' / DWARF PINK BREATH OF HEAVEN	5 0
COTONEASTER LACTEUS / RED CLUSTERBERRY COTONEASTER	5 0
DIANELLA REVOLUTA 'LITTLE REV' / LITTLE REV FLAX LILY	5 0
DIETES VEGATA / FORTNIGHT LILY	5 0
ESCALLONIA X COMPACTA / COMPACT ESCALLONIA	5 0
HEMEROCALLIS X 'STELLA SUPREME' / STELLA SUPREME DAYLILY	5 0
LAVANDULA DENTATA 'MUNSTEAD' OR 'GOODWIN CREEK' / FRENCH LAVENDER	5 0
LIGUSTRUM JAPONICUM 'TEXANUM' / WAX LEAF PRIVET	5 0
LOMANDRA LONGIFOLIA / MAT RUSH	5 0
LOROPETALUM CHINENSE RUBRUM 'RAZZLEBERRY' / PURPLE LEAF FRINGE FLOWER	5 0
MUHLENBERGIA CAPILLARIS 'PINK CLOUD' / PINK CLOUD PINK MUHLY GRASS	5 0
MUHLENBERGIA DUBIA / PINE MUHLY	5 0
PENNISETUM X 'FAIRY TAILS' / EVERGREEN FOUNTAIN GRASS	5 0
RHAPHIOLEPIS INDICA 'INDIAN PRINCESS' TM / INDIAN PRINCESS INDIAN HAWTHORNE	5 0
RHAPHIOLEPIS INDICA 'PINK DANCER' / INDIAN HAWTHORNE	5 G
RHAPHIOLEPIS UMBELLATA 'PINKIE' / PINK INDIAN HAWHORNE	5 0
RHAPHIOLEPIS X 'MONTIC' / MAGESTIC BEAUTY INDIAN HAWTHORN	5 G
WESTRINGIA FRUTICOSA / COAST ROSEMARY	5 0
WESTRINGIA FRUTICOSA 'BLUE GEM' / COAST ROSEMARY	5 0
RIODENTION AREA	

	WESTRINGIA FRUTICOSA BLUE GEM / COAST ROSEMARY
	BIORENTION AREA
	PLANTS SUITED FOR PREIODIC INUNDATION OF WATER EVENTS.
1	BE PLANTED WITH BUNCH GRASSES TO STABILIZE THE SLOPES.
	CAREX BARBERAE / SANTA BARBARA SEDGE
	CAREX NUDATA / CALIFORNIA BLACK-FLOWERING SEDGE
	DANTHONIA CALIFORNICA / CALIFORNIA OATGRASS
	LEYMUS TRITICOIDES / WILD RYE
	MUHLENBERGIA RIGENS / DEER GRASS

12.22	
TURF TURF / 90% DWARF FESCUE / 10% KENTUCKY BLUE.	5



California

Rocklin,

V

 \vdash

S

ш

15 GAL.


15 GAL. 15 GAL.






Landscape









SHEET L1.1

SHEET L1.4

ALL PLANTING AREAS SHALL BE IRRIGATED WITH AN AUTOMATIC IRRIGATION

SYSTEM THAT WILL BE COMPLIANT WITH THE STATE OF CALIFORNIA AND

ALL SHRUBS AND GROUNDCOVER AREAS SHALL RECEIVE A 3" LAYER OF

ALL GROUND MOUNTED GAS & ELECTRICAL METERS, AND EQUIPMENT SHALL BE SCREENED FROM VIEW WITH SHRUBS AND GROUNDCOVER. HVAC UNITS TO BE LOCATED WITHIN FENCED REAR YARDS AT EACH UNIT.

AS INCHIVEN AND PERMIN SISTED IN THE PRELIMINARY FOWN LEGENDARE REPRESENTATIVE OF THE PROPOSED PLANTS TO BE USED ON THE PROJECT. LEGEND MAY BE MODIFIED IF AT TIME OF ORDERING AND/OR PLANTING SOME PLANT MATERIALS ARE NOT AVAILABLE, AND ARE SUBJECT TO PRIOR APPROVAL BY THE PLANNING DEPARTMENT (OR CITY).

GROUNDCOVER - SPMUD EASEMENT
GROUNDCOVERS: SPEADING PLANTS TYPICALLY EVERGREEN, AS FOREGROUND
AND TUFF SUBSTITUTE.
ACACIA REDOLENS LOW BOY" / LOW BOY BANK CATCLAW
ARCTOSTAPHYLOS X: "EMERALD CARPET / EMERALD CARPET MANZANITA
BULBINE FRUTESCENS / STALED BULBINE
COTONESSTER DAMMER! LOWFAST / LOWFAST BEARBERRY COTONEASTER
JUNISERS IN ADOPTOWTAL'S IN IDE PLOY. BULLE BUILG ILLINIBERSY

JUNIPERUS HORIZONTALIS 'BLUE RUG' / BLUE RUG JUNIPER ROSA X 'WEIZORLAND' TM / WHITE DRIFT GROUNDCOVER ROSE ROSMARINUS OFF, 'HUNTINGTON CARPET' / PROSTRATE ROSEMARY TRACHELOSPERMUM JASMINOIDES / STAR JASMINE

5 GAL. 5 GAL.

5 GAL. 5 GAL. 5 GAL. 5 GAL. 5 GAL. 5 GAL. 5 GAL. 5 GAL. 5 GAL. 5 GAL. 5 GAL.

1 GAL. 1 GAL. 1 GAL. 1 GAL. 1 GAL. 2 GAL. 1 GAL. 1 GAL.

LOCAL JURISDICTION WATER CONSERVATION IN LANDSCAPE ACT.



	COLUMNAR TREES	
The same	TREES WITH UPRIGHT, FASTIGATE HABIT; USED AT NARROW AREAS OR ADJACENT	
	TO BUILDINGS.	
	ACER RUBRUM 'BOWHALL' / BOWHALL MAPLE	15 GA
13	CARPINUS BETULUS 'COLUMNARIS' / COLUMNAR EUROPEAN HORNBEAM	15 GA
	MAGNOLIA GRANDIFLORA 'LITTLE GEM' / DWARF SOUTHERN MAGNOLIA	15 GA
7.0	QUERCUS ROBUR 'FASTIGIATA' / FYRAMIDAL ENGLISH OAK	15 GA

SCREEN SHRUBS VERTICAL SCREENING SHRUBS: UPRIGHT HABIT, USED AGAINST	VALLS, FENCES.
ETC.	
CALLISTEMON VIMINALIS SLIM TM / SLIM BOTTLEBRUSH	5 GAI
LIGUSTRUM JAPONICUM 'TEXANUM' / WAX LEAF PRIVET	5 GAL
PHOTINIA X FRASERI / PHOTINIA	5 GAL
PODOCARPUS MACROPHYLLUS MAKI / SHRUBBY YEW	5 GAI
PRUNUS CAROLINIANA 'COMPACTA' / DWARF CAROLINA LAUREL	5 GAI
RHAPHIOLEPIS INDICA 'JACK EVANS' / INDIAN HAWTHORN	5 GAI
XYLOSMA CONGESTUM 'COMPACTA' / COMPACT XYLOSMA	5 GAI

XYLOSMA CONGESTUM COMPACTA / COMPACT XYLOSMA	5 (
VINES	
VINES TO BE PLANTED AGAINST TRASH ENCLOSURES AND CMU WALLS (AS	
APPLICABLE) FOR SCREENING.	
FICUS PUMILA / CREEPING FIG	5 (
LONICERA X 'FREEDOM' / FREEDOM HONEYSUCKLE	5 (
TRACHELOSPERMUM JASMINOIDES / CHINESE STAR JASMINE	5 (

ENTRY PLANTING
ENHANCED PLANTING AT ENTRY AREAS. TIGHTER PLANT SPACING AND FLOWER
LEAF COLOR TO ACCENTUATE WALKWAYS. SHRUBS TO BE 5-GALLON, GROUND
COVER TO BE 1-GALLON, SPACING AS SHOWN, REFER TO ENLARGEMENTS AND
LECEND ON CHEET LASA AND LASS

FLOWERING CHARACTERISTICS. FREDOMINATELY
ABELIA X GRANDIFLORA 'CANYON CREEK' / GLOSS'
AGAPANTHUS AFRICANUS 'BLUE' OR 'WHITE' / LILY
BOUTELOUA GRACILIS'ALMA' / ALMA BLUE GRAMA (
CAMELLIA SASANQUA 'SHISHI GASHIRA' / SHISHI GA
CISTUS PULVERULENTUS 'SUNSET' / ROCKROSE
COLEONEMA PULCHRUM 'DWARF PINK' / DWARF PI
COTONEASTER LACTEUS / RED CLUSTERBERRY CO
DIANELLA REVOLUTA 'LITTLE REV' / LITTLE REV FLA
DIETES VEGATA / FORTNIGHT LILY
ESCALLONIA X'COMPACTA' / COMPACT ESCALLON
HEMEROCALLIS X 'STELLA SUPREME' / STELLA SUF
LAVANDULA DENTATA 'MUNSTEAD' OR 'GOODWIN C
LIGUSTRUM JAPONICUM 'TEXANUM' / WAX LEAF PR
LOMANDRA LONGIFOLIA / MAT RUSH
LOROPETALUM CHINENSE RUBRUM 'RAZZLEBERRY
MUHLENBERGIA CAPILLARIS 'PINK CLOUD' / PINK CL

DIETES VEGATA / FORTNIGHT LILY
ESCALLONIA X COMPACTA / COMPACT ESCALLONIA
HEMEROCALLIS X 'STELLA SUPREME' / STELLA SUPREME DAYLILY
LAVANDULA DENTATA 'MUNSTEAD' OR 'GOODWIN CREEK' / FRENCH LAVENDER
LIGUSTRUM JAPONICUM 'TEXANUM' / WAX LEAF PRIVET
LOMANDRA LONGIFOLIA / MAT RUSH
LOROPETALUM CHINENSE RUBRUM 'RAZZLEBERRY' / PURPLE LEAF FRINGE FLOWER
MUHLENBERGIA CAPILLARIS 'PINK CLOUD' / PINK CLOUD PINK MUHLY GRASS
MUHLENBERGIA DUBIA / PINE MUHLY
PENNISETUM X 'FAIRY TAILS' / EVERGREEN FOUNTAIN GRASS
RHAPHIOLEPIS INDICA 'INDIAN PRINCESS' TM / INDIAN PRINCESS INDIAN HAWTHORNE
RHAPHIOLEPIS INDICA 'PINK DANCER' / INDIAN HAWTHORNE
RHAPHIOLEPIS UMBELLATA 'PINKIE' / PINK INDIAN HAWHORNE
RHAPHIOLEPIS X 'MONTIC' / MAGESTIC BEAUTY INDIAN HAWTHORN
WESTRINGIA FRUTICOSA / COAST ROSEMARY
WESTRINGIA FRUTICOSA 'BLUE GEM' / COAST ROSEMARY

PLANTS SUITED FOR PREIODIC INUNDATION OF WATER EVENTS. SIDE SLOPES WILL
BE PLANTED WITH BUNCH GRASSES TO STABILIZE THE SLOPES.
CAREX BARBERAE / SANTA BARBARA SEDGE
CAREX NUDATA / CALIFORNIA BLACK-FLOWERING SEDGE
DANTHONIA CALIFORNICA / CALIFORNIA OATGRASS
EYMUS TRITICOIDES / WILD RYE
MUHLENBERGIA RIGENS / DEER GRASS

MUHLENBERGIA RIGENS / DEER GRASS	1 GAL.
TURF TURF/90% DWARF FESCUE/10% KENTUCKY BLUE.	SOD

ENGINEERED WOOD FIBER	
ENGINEERED WOOD FIBER	SURFACING WITHIN DOG PARK FENCING



SUNRISE BLVD.



AT

S Ш

KLIN California Rocklin, 6







Towne California by Homes Rancho Cordova,

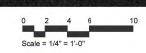




ESTIA,







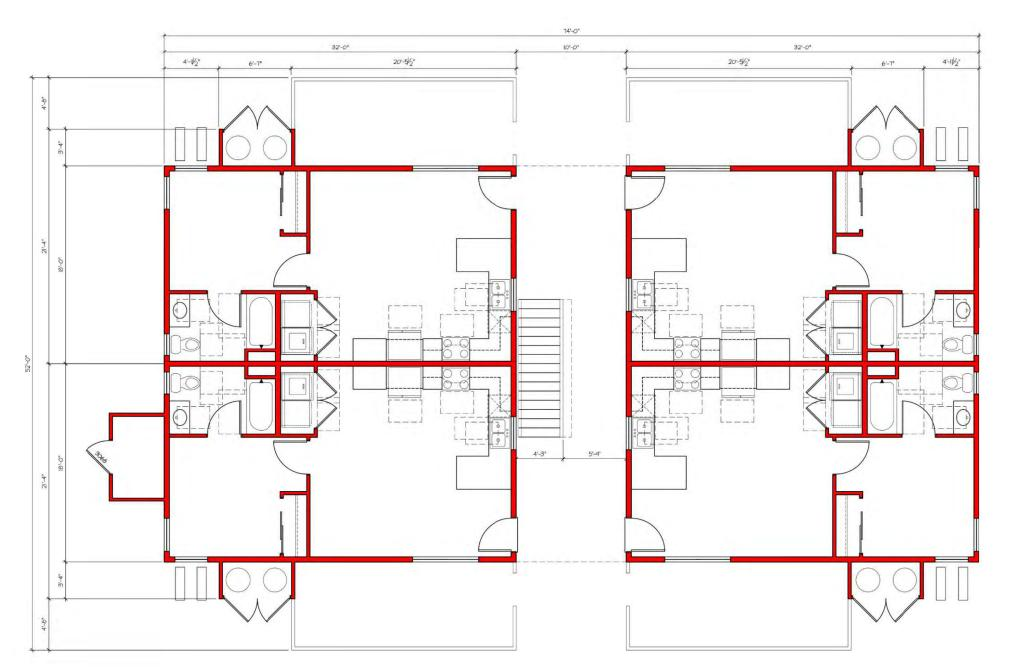
LEFT ELEVATION



RIGHT ELEVATION

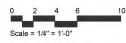
FRONT ELEVATION 4 PLEX BUILDING





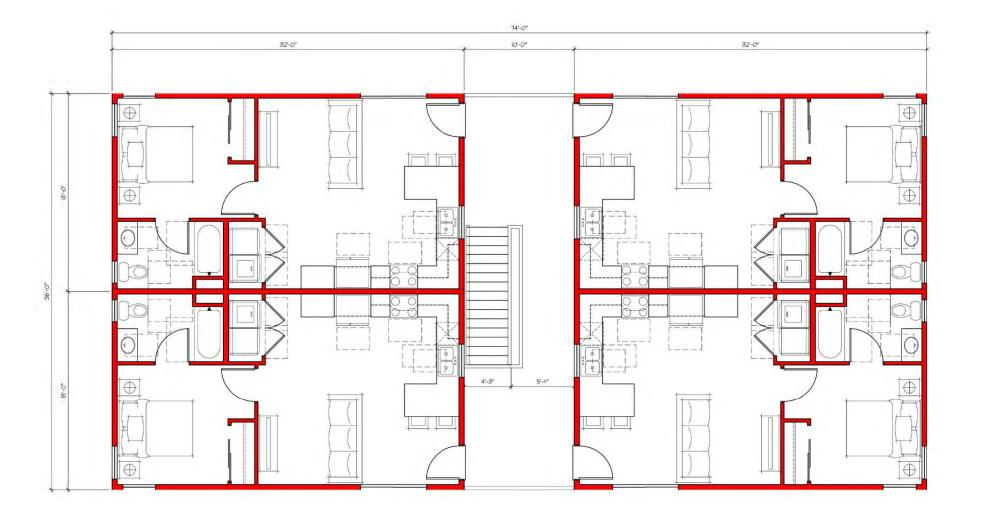
Main Floor Assembly Plan

Apartment Building Type 1



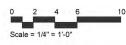




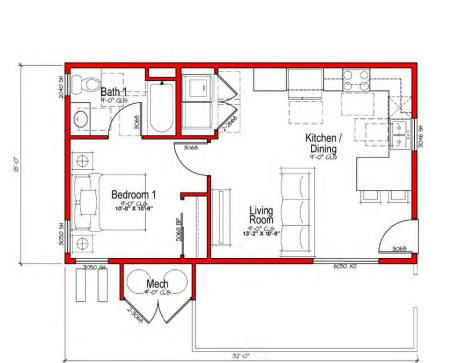


Upper Floor Assembly Plan

Apartment Building Type 1

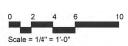






Main Floor Plan

Unit 3 (1 Bedroom) Apartment - 576 sf

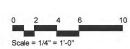






Upper Floor Plan

Unit 3 (1 Bedroom) Apartment - 576 sf

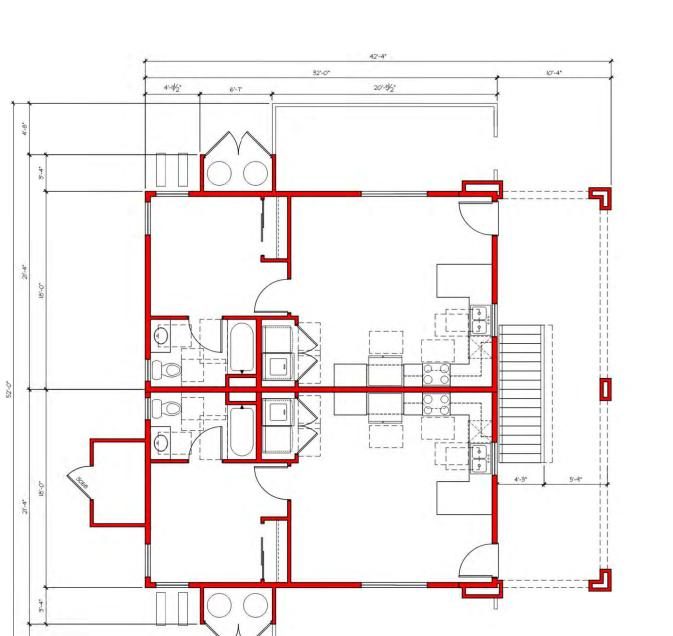




ESTIA AT

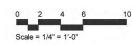


Homes by Towne Rancho Cordova, CA



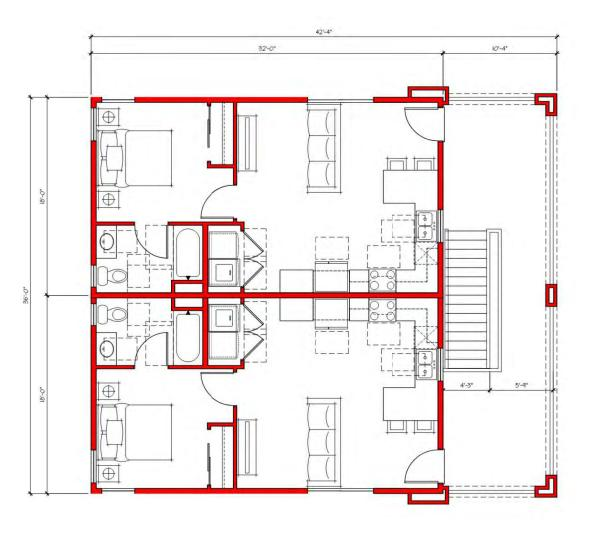
Main Floor Assembly Plan

Apartment Building Type 2



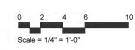




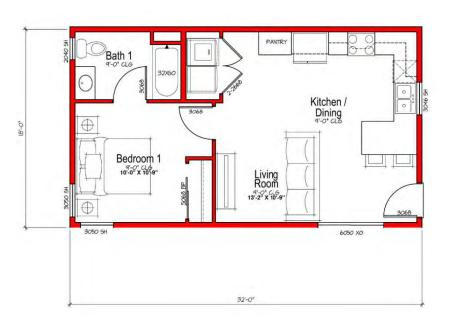


Upper Floor Assembly Plan

Apartment Building Type 2

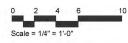






Upper Floor Plan

Unit 3 (1 Bedroom) Apartment - 576 sf

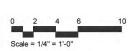






Main Floor Plan

Unit 3 (1 Bedroom) Apartment - 576 sf





Homes by Towne







COLOR **PALETTE**

COLOR COLOR **PALETTE PALETTE**

COLOR **PALETTE**

NOTES: PAINT - KELLY MOORE ROOF TILE - BORAL - SAXONY 900 SLATE ROOF SHINGLE - IKO CAMBRIDGE SERIES



COMMON BRICK - EL DORADO STONE - TUNDRABRICK

DOOR REFER TO REGULAR DOORS AS WELL AS GARAGE DOORS UNLESS NOTED OTHERWISE

